HUGAU GESTION

HUGAU MONETERME

VNAV Standard Money Market Mutual Fund

Monthly report - May 2023 (data as of 05/31/2023)

MANAGEMENT STRATEGY

Hugau Moneterme invests in debt securities and money market products that meet the required maturity conditions and have a high credit quality.

RISK AND REWARD PROFILE (SRRI)

Lower risk, typically lower Higher risk, typically higher reward reward

•						\rightarrow
1	2	3	4	5	6	7

A money market mutual fund is not a guaranteed investment. Investing in a money market mutual fund differs from investing in deposits, invested capital may vary upward or downward.

A money market mutual fund cannot rely on external support to guarantee its liquidity or stabilize its net asset value per unit or per share. The risk of capital loss must be supported by the investor.

FINANCIAL COMMENTARY

In May 2023, the fund's performance (Unit class I) was +0.289% against +0.281% for its benchmark index.

After fears of a contagion from the problem of US regional banks (SVB, First Bank), the upward trend in rates is this time interrupted by fears of a US recession accompanied by corporate bankruptcies.

As expected, inflation is slowing down but remains high, suggesting a continuation of rate hikes in Europe (June and July), and even in the US (July only). The next FED meeting is June 14 (no increase expected) and that of the ECB on June 15, 25bp increase expected.

The €STR (overnight rate) is around +3.15%, and the 3-month Euribor at +3.46% with an average of +3.37% over the month of May.

AUM & NAV

NAV (I share) 116 288,69

AUM: 411.20 Mn€

NAV (R share) 100 598,42

AUM: 14,25 Mn€

Total AUM: 425,45 Mn€

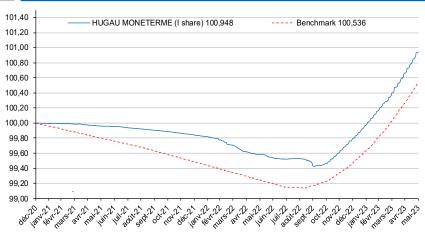
Modified duration: 0.33 WAM: 114 days WAL: 186 days

PERFORMANCE (net of fees)

	Cumulative %						Annualised %			
	1 months	3 months	6 months	YTD	1 year	3 years	5 years	3 years	5 years	
Hugau Moneterme (I share)	0,289	0,779	1,343	1,160	1,371	1,324	0,767	0,43	0,15	
Benchmark	0,281	0,727	1,206	1,075	1,302	0,254	-0,545	0,08	-0,11	
Hugau Moneterme (R share)	0,289	0,779	1,343	1,160	1,371	1,324	0,767	0,43	0,15	
Benchmark	0,281	0,727	1,206	1,075	1,302	0,254	-0,545	0,08	-0,11	

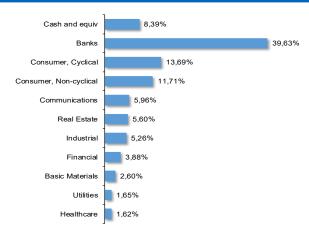


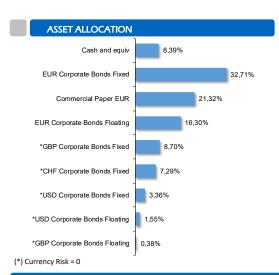
NAV AND REFERENCE INDICATOR EVOLUTION



Source : Hugau Gestion

SECTOR ALLOCATION





Tel.: (33).(0)1 78 09 83 20. - Email: contact@hugau-gestion.com - Website: http://www.hugau-gestion.com

Past performances are not a guarantee of future performances. All subscribers must refer to the Key Investor Information Document (KIID) and prospectus both available on our website www.hugaugestion.com or on demand free of charge.

HUGAU GESTION

HUGAU MONETERME

Money Market Mutual Fund

Monthly report - May 2023 (data as of 05/31/2023)

CHARACTERISTICS

Reference Indicator : Capitalized €STR

AMF category : Money Market Mutual Fund (UCITS) SFDR category : Article 8 of the regulation (EU) 2019 / 2088

Recommended investment period: 7 days

Asset management company: Hugau Gestion

Domicile : France Custodian : CIC

Fund administrator: Crédit Mutuel AM

ISIN I Share : FR0013267663 WKN I Share : A2DUVL ISIN R Share : FR0013267689 WKN R Share : A2JMG0 Fund inception 21/01/2007—New agrement 22/04/2022

ADMINISTRATIVE FEATURES

Initial min. subscription: 1 share then 0,001 share

Allocation of results: Capitalisation

Base currency: Euro

Subscription/Redemption: daily before 11.30am, on D-1 NAV,

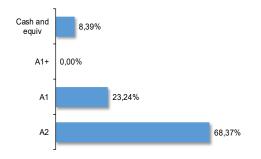
settlement on D

Subscription/Redemption fee: None

Management fees incl. tax: 0,35% Max for I Share 0,50% Max for R Share TER of CIS: 0,37%

German Information Agent : Zeidler Global Services

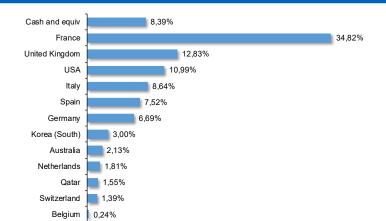
RATING BREAKDOWN





The fund's ESG performance and carbon footprint are evaluated by Vigeo Eiris

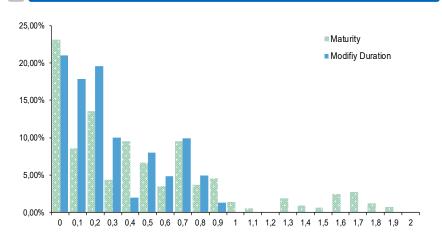
COUNTRY ALLOCATION



MAIN EXPOSURES

1.	BELLON BMT15112023	4,71%
2.	UNION + SI.3DEC	4,08%
3.	CM-AM MONEP.IC23D	3,79%
4.	IMP.BRD INDX RTG23	2,45%
5.	EIFFAG BMT16062023	2,36%
6.	FORD MOTOR CR TV23	2,36%
7.	GLDM SACHS GR TV24	2,36%
8.	INTESA SA.6,625%23	2,25%
9.	WELLS FARG.5,25%23	2,25%
10.	GLENCORE 1,875%23	2,13%

MODIFIED DURATION & MATURITY ALLOCATION



Signatory of:



More detailed information is available on the website hugau-gestion.com and on demand.

This promotional document is a simplified presentation and does not constitute a subscription offer or an investment recommendation. No part of this document may be reproduced, published or distributed without prior approval from the investment management company. Past performances is not a guarantee of future performance. The performances are calculated net of any fees by Hugau Gestion. Access to products and services presented may be restricted regarding certain persons or countries. Tax treatment depends on the individual situation of each investor, please contact your financial advisor who will help you to assess the products appropriate for you and your own financial/tax situation. All subscribers must receive the KIID prior to making a subscription. For full information regarding strategies and fees, please refer to the prospectus, KIID document or other regulatory information available on our web site www.hugau-gestion.com or free of charge on demand from the investment management company's registered offices. Hugau Gestion-60 Rue Saint Lazare-75009 Paris. Tel +33 1 78 09 83 20 - email: contact@hugau-gestion.com. An investment management company authorized by the AMF (French Market Financial Authorities) under number GP06 000008 on June 27th. 2006.