Monthly Institutional Factsheet



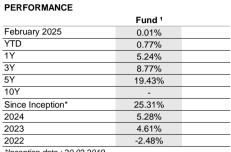
U Access (IRL) GCA Credit Long/Short UCITS

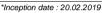
Monthly Institutional Factsheet | 28.02.2025

Marketing communication for Professional Investors in Switzerland or Professional Investors as defined by the relevant laws. Fund classification under the Sustainable Financial Disclosure Regulation (SFDR): Article 6

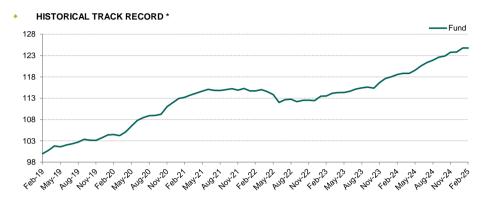
Performance & key metrics

ISIN: IE00BH47QP24 (B - Share USD) NAV: 125.31 USD





The fund is actively managed. Past performance is not a guide to current or future results. See the disclaimer at the end of this document.



* rehased at 100

Source: UBP; data as at 28.02.2025

1 YEAR-ROLLING VOLATILITY



Source: UBP; data as at 28.02.2025 **KEY METRICS**

| | runa |
|---|-------|
| Annualised Volatility* % | 1.79 |
| Sharpe Ratio* | 0.53 |
| Max Drawdown* % | -2.84 |
| ² Beta Equities* | 0.08 |
| ³ Beta Bonds* | 0.13 |
| ² Correlation with Equities* | 0.72 |
| ³ Correlation with Bonds* | 0.56 |

^{*}Statistics computed over the last 5 years

Source: Global Credit Advisers, LLC and UBP; data as at 28.02.2025

| | runa |
|---------------------------|--------|
| Size, in M USD | 283 |
| Modified net duration | -0.7 |
| Number of long positions | 53 |
| Number of short positions | 25 |
| Top 10 Long % | 32.5% |
| Top 10 Short % | -57.9% |
| | |

¹ Based on B-Share class net of fees, USD, ISIN:IE00BH47QP24

² Compared to the MSCI World NR (local)

³ Compared to the Barclays Capital Global Aggregate

Performance Contribution

• BY SECTOR

| | MTD | YTD |
|-------------------------|--------|--------|
| Aerospace | 0.00% | 0.00% |
| Broadcasting | -0.01% | 0.00% |
| Cable/Wireless Video | 0.00% | -0.02% |
| Chemicals | -0.05% | -0.06% |
| Consumer Products | 0.12% | 0.04% |
| Diversified Media | 0.01% | 0.02% |
| Energy | -0.24% | 0.00% |
| Financial | 0.00% | 0.00% |
| Food and Drug | 0.02% | 0.05% |
| Food/Tobacco | 0.02% | 0.02% |
| Forest Prod/Containers | 0.02% | 0.05% |
| Gaming/Leisure | -0.03% | 0.01% |
| Healthcare | -0.01% | 0.07% |
| Housing | 0.05% | 0.04% |
| Information Technology | 0.06% | 0.14% |
| Manufacturing | 0.01% | 0.00% |
| Metals/Minerals | -0.01% | -0.02% |
| Other | -0.03% | -0.08% |
| Retail | -0.01% | -0.04% |
| Service | 0.00% | 0.22% |
| Telecommunications | 0.01% | 0.01% |
| Transportation | 0.03% | 0.26% |
| Utility | 0.03% | 0.05% |
| Wireless Communications | 0.00% | 0.00% |
| Grand Total | 0.01% | 0.77% |
| | | |

BY SIDE

| | MID | עוץ |
|-------|--------|-------|
| Carry | 0.35% | 0.66% |
| Long | -0.53% | 0.09% |
| Short | 0.19% | 0.02% |
| Total | 0.01% | 0.77% |

BY INSTRUMENT TYPE

| | MTD | YTD |
|--------|--------|--------|
| Loans | 0.00% | 0.00% |
| Bonds | 0.36% | 0.99% |
| CDS | 0.00% | -0.05% |
| Equity | -0.36% | -0.17% |
| Total | 0.01% | 0.77% |

BY MOODY'S CATEGORY

| | MTD | YTD |
|---------------|--------|--------|
| Baa and above | 0.02% | 0.04% |
| Ва | 0.08% | 0.17% |
| В | 0.09% | 0.52% |
| Caa | 0.15% | 0.24% |
| NR/Below Caa | -0.33% | -0.19% |
| Total | 0.01% | 0.77% |

Source: Global Credit Advisers, LLC; data as at 28.02.2025

Past performance is not a guide to current or future results. See the disclaimer at the end of this document

Performance contribution figures are shown net of fees.

Top Positions

Top 10 Long Positions

| Investment name | Instrument type | Sector | % |
|--|-----------------|------------------------|-------|
| ADIENT GLOBAL HOLDINGS 4.875% 08/15/26 SR:144A | Bonds | Transportation | 5.61% |
| TRANSOCEAN INC 8.000% 02/01/27 SR:144A | Bonds | Energy | 5.04% |
| EQUIPMENTSHARE.COM INC 9.000% 05/15/28 SR:144A | Bonds | Service | 3.65% |
| NFE FINANCING LLC 12.000% 11/15/29 SR:144A | Bonds | Energy | 3.44% |
| GFL ENVIRONMENTAL INC 3.750% 08/01/25 SR:144A | Bonds | Service | 2.91% |
| BCPE ULYSSES INTERMEDIAT 7.750% 04/01/27 SR:144A | Bonds | Housing | 2.70% |
| STRATHCONA RESOURCES 6.875% 08/01/26 SR:144A | Bonds | Energy | 2.63% |
| ROYAL CARIBBEAN CRUISES 5.625% 09/30/31 SR:144A | Bonds | Gaming/Leisure | 2.28% |
| CLOUD SOFTWARE GRP INC 6.500% 03/31/29 SR:144A | Bonds | Information Technology | 2.25% |
| GARDA WORLD SECURITY 8.250% 08/01/32 SR:144A | Bonds | Service | 2.01% |
| Total | | | 32.5% |

Top 10 Short Positions

| Investment name | Instrument type | Sector | % |
|-----------------|-----------------|------------------------|---------|
| Short 1 | CDS | Other | -38.60% |
| Short 2 | CDS | Other | -10.75% |
| Short 3 | Bonds | Retail | -1.54% |
| Short 4 | Bonds | Gaming/Leisure | -1.19% |
| Short 5 | Bonds | Retail | -1.06% |
| Short 6 | Bonds | Service | -1.06% |
| Short 7 | Bonds | Healthcare | -1.05% |
| Short 8 | Bonds | Gaming/Leisure | -0.98% |
| Short 9 | Bonds | Forest Prod/Containers | -0.85% |
| Short 10 | Bonds | Other | -0.80% |
| Total | | | -57.9% |

Source: Global Credit Advisers, LLC; data as at 28.02.2025

Monthly Top 3 Contributors / Detractors

MAIN CONTRIBUTORS

| Name | Direction | Intrument type | Sector | MTD Contribution* |
|-----------------------|-----------|----------------|------------------------|-------------------|
| Herbalife Ltd | Long | Bonds | Consumer Products | 0.04% |
| Intel Corp | Long | Bonds | Information Technology | 0.03% |
| Bausch Health Cos Inc | Long | Bonds | Healthcare | 0.03% |

MAIN DETRACTORS

| Name | Direction | Intrument type | Sector | MTD Contribution* |
|--------------------------|-----------|----------------|----------------|-------------------|
| Nabors Industries | Long | Equity | Energy | -0.07% |
| Service Properties Trust | Short | Bonds | Gaming/Leisure | -0.03% |
| NFE Financing | Long | Bonds | Energy | -0.02% |

Source: Global Credit Advisers, LLC; data as at 28.02.2025

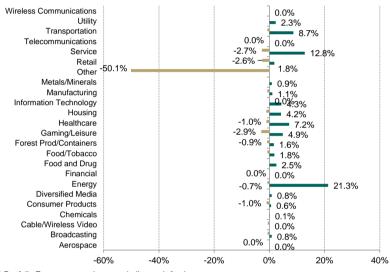
Past performance is not a guide to current or future results. See the disclaimer at the end of this document

Portfolio Exposure*

| <u> </u> | ANG/ | CHUDT | FXPOSUR | |
|----------|------|-------|---------|--|

| | Long | Short | Net |
|-------------------|-------|--------|-------|
| Current Month-End | 77.9% | -66.5% | 11.5% |

• BY SECTOR



BY MOODY'S CATEGORY

| | Long | Snort | net |
|---------------|-------|--------|--------|
| Baa and above | 0.0% | -0.8% | -0.8% |
| Ва | 8.1% | -0.7% | 7.4% |
| В | 47.8% | -11.5% | 36.3% |
| Caa | 17.2% | -4.2% | 13.0% |
| NR/Below Caa | 4.9% | -49.3% | -44.4% |
| Total | 77.9% | -66.5% | 11.5% |

• BY INSTRUMENT TYPE

| | Long | Short | Net |
|--------|-------|--------|--------|
| Loans | 0.0% | 0.0% | 0.0% |
| Bonds | 74.7% | -17.2% | 57.6% |
| CDS | 0.0% | -49.4% | -49.4% |
| Equity | 3.2% | 0.0% | 3.2% |
| Total | 77.9% | -66.5% | 11.5% |

Source: Global Credit Advisers, LLC; data as at 28.02.2025

^{*}Performance contribution figures are shown net of fees.

^{*} Portfolio Exposures are shown excluding cash & others

Historical Analysis

DRAWDOWN ANALYSIS

| Peak | Trough | Drawdown | Recovery Time | Recovery Date |
|------------|------------|----------|------------------|------------------|
| 31.12.2021 | 30.06.2022 | -2.84% | 14 | 31.08.2023 |
| 31.10.2021 | 30.11.2021 | -0.29% | 1 | 31.12.2021 |
| 30.06.2021 | 31.08.2021 | -0.23% | 2 | 31.10.2021 |
| 31.03.2020 | 31.03.2020 | -0.23% | 1 | 30.04.2020 |
| 29.09.2023 | 31.10.2023 | -0.21% | 1 | 30.11.2023 |
| 28.03.2024 | 30.04.2024 | 0.00% | 1 | 31.05.2024 |



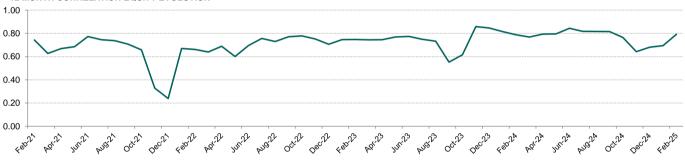
Source: UBP; data as at 28.02.2025

• 12 MONTH BETA EQUITY EVOLUTION



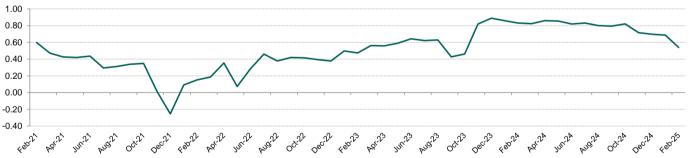
Source: UBP; data as at 28.02.2025

12 MONTH CORRELATION EQUITY EVOLUTION



Source: UBP; data as at 28.02.2025

12 MONTH CORRELATION BOND EVOLUTION



Source: UBP; data as at 28.02.2025

General Information

| Name | U Access (IRL) GCA Credit Long/Short UCITS | ISIN ⁴ (main share class) | B USD: IE00BH47QP24 B EUR: IE00BH47QQ31 B CHF: IE00BH47QR48 | B GBP: IE00BH47QS54 B SEK: IE00BH47QT61 |
|--------------------------------------|--|---|---|--|
| Legal form | Irish open-ended umbrella investment company with variable capital and segregated liability between sub-funds. UCITS compliant | Bloomberg Ticker ⁴ (main share class) | B USD: UACLSBU ID B EUR: UACLSBE ID B CHF: UACLSBC ID | B GBP: UACLSBG ID B SEK: UACLSBS ID |
| Base Currency | USD | Portfolio Manager | Global Credit Advisers, LL | С |
| Hedged Share Classes | AUD, EUR, CHF, GBP, SEK | Principal Investment Manager | Union Bancaire Privée, UBP SA | |
| NAV Valuation Frequency | Weekly | Management Company | Carne Global Fund Manag | ers (Ireland) Limited |
| | | | | |
| Inception date | 20/02/2019 | Depositary Bank | BNY Mellon Trust Compan | y (Ireland) Limited |
| | | | | |
| Subscription / Redemption | Weekly (Wednesday), with 3 business days notice | Administrator | BNY Mellon Fund Serv Activity Company | rices (Ireland) Designated |
| Fees Structure (main share class) | 1.05% Management Fee ¹ ; 15% Performance Fee with HWM ² , no hurdle | Auditor | KPMG | |
| Registered Countries ³ | CH, DE, ES, FI, FR, IE, IT, LU, NL, SE, UK, SG | | | |

Includes the Portfolio Manager Fee and the Investment Manager Fee.

Disclaimer

This is a marketing document and is intended for informational and/or marketing purposes only. It is intended to be used only by the person(s) to whom it was delivered. It may not be reproduced (in whole or in part) or delivered, given, sent, or in any other way made accessible, to any other person without the prior written approval of Union Bancaire Priviee, UBP SA or any entity of the UBP Group (UBP). In particular, this document not not constitute an offer or solicitation to any person in Justice, J This is a marketing document and is intended for informational and/or marketing purposes only. It is intended to be used only by the person(s) to whom it was delivered. It may not be reproduced (in whole or in part) or delivered, given, sent, or in any other way made accessible, to any other independently determine the merits or suitability of any investment.

Investors are invited to carefully read the product features, risk warnings and the regulations set out in the prospectus or other legal documents and are advised to seek professional counsel from their financial, legal and tax advisors. In addition, the tax treatment of any inv

Investors are invited to carefully read the product features, risk warnings and the regulations set out in the prospectus or other legal documents and are advised to seek professional counsel from their financial, legal and tax advisors, in soft in the prospectus from their financial legal and tax advisors, in soft or a solicitation to buy, subscribe to, or sell any currency, funds, products, or financial instruments, to make any investment, or to participate in any particular trading strategy in any jurisdiction where such an offer or solicitation would not be authorised, or to any person to whom it would be unlawful to make such an offer or solicitation. Telephone calls to the telephone number stated in this document may be recorded LUBP will associate that callers to this in number consent to this recording. Pursuant to Regulation (EU) 2019/2088 of the European Parliament and off the Coulcid solicitation. Telephone calls to the telephone number stated in this document may be recorded LUBP will associate that callers to this in number consent to this recording. Pursuant to Regulation (EU) 2019/2088 of the European Parliament and off the Council of the SPDR are those which have been deemed not for "SPDR"), funds are required to make certain disclosures. Funds falling under the scope of Article 6 of the SPDR are those which have been deemed not to pursuant to Regulation (EU) 2018/2018 of the SPDR are those which have been deemed not to pursuant to Regulation (EU) 2018/2018 of the SPDR are those which have been deemed not to pursuant to Regulation (EU) 2018/2018 of the SPDR are those which have been deemed not to pursuant to Regulation (EU) 2018/2018 of the SPDR are those subject to substantability risks as further described in the fund's prospectus. Funds falling under the scope of Articles 8 or 9 of the SPDR are those subject to sustainability risks and Principal Adverse Impacts (PAIs) as stipulated in the SFDR are described in the prospectus. In addition, unless otherwise specified, all funds apply the UBP Responsible Investment policy, which is available on https://www.ubp.com/en/asset-management/responsible-in

UBP relies on information and data collected from third-party ESG data providers (the "ESG Parties"). Although UBP applies a proven process for selecting such ESG Parties, this data may prove to be incorrect or incomplete. UBP's processes and proprietary ESG methodology may not necessarily appropriately capture ESG risks. Indeed, to date, data related to sustainability risks or PAIs are either not available or not yet systematically and fully disclosed by issuers, may be incomplete and may follow various differing methodologies. Most of the information on ESG factors is based on historical data that may not reflect the future ESG performance or risks of the investments. Although the ESG Parties obtain information from sources they consider reliable, none of the ESG Parties warrants or guarantees the originality, accuracy and/or completeness of any data herein. None of the ESG Parties serves or implied warrantset of any stricture and purpose, with respect to any data herein. None of the ESG Parties shrelp weights of any errors or omissions in connection with any data herein. Further, without limiting any of the foregoing, in no event shall any of the ESG Parties accept any liability for any direct, indirect, special, punitive, consequential or any other damages (including lost profits) even if notified of the possibility of such damages.

Any subscriptions not based on the funds' latest prospectus, Pre-Contractual Template (PCT) (when applicable), KIDs or KIIDs (as appropriate), annual or semi-annual reports or other relevant legal documents (the "Funds' Legal Documents") shall not be acceptable. The Swiss representative is 1741 Fund Solutions AG, Burggraben 16, 9000 St. Gallen, Switzerland. The Swiss paying agent is Tellco AG, Bahnhofstrassse 4, 6430 Schwyz, Switzerland. The Funds' Legal Documents may be obtained free of charge from Union Bancaire Privée, UBP SA, 96-98 rue du Rhône, P.O. Box 1320, 1211 Geneva 1, Switzerland, as well as from the Swiss representative. The KIDs are also available to what available on Care available on Care available on Users is available on www.ubp.com.

The fund's management company may decide to terminate or cause to terminate the arrangements made for the marketing of its collective investment undertakings in accordance with Article 93a of Directive 2009/65/EC.

Switzerland: UBP is authorised and regulated in Switzerland by the Swiss Financial Market Supervisory Authority (FINMA). The head office is Union Bancaire Privée, UBP SA, 96-98 rue du Rhône, P.O. Box 1320, 1211 Geneva 1, Switzerland.ubp@ubp.com | www.ubp.com

United Kingdom: UBP is authorised in the United Kingdom by the Prudential Regulation Authority (PRA) and is subject to regulation by the Financial Conduct Authority (FCA) and limited regulation by the PRA.

France: Sales and distribution are carried out by Union Bancaire Gestion Institutionnelle (France) SAS, a management company licensed by the French Autorité des Marchés Financiers, licence n° AMF GP98041. 116, av. des Champs Elysées I 75008 Paris, France I T +33 1 75 77 80 80 I Fax +33 1 44 50 16 19 www.ubpamfrance.com

Lexinocor 10 www.no.geniminator.com Lexinocor phrough UBP Asset Management (Europe) S.A., a Management Company authorised under Chapter 15 of the Law of 17 December 2010 relating to undertakings for collective investment (the "2010 Law") and an Alternative Investment Fund Manager authorised under the Law of 12 July 2013 (the "AIRM Law"), which manages undertakings for collective investment (the "2010 Law") and an Alternative Investment (the "2010 Law and other 15 July 2013 (the "AIRM Law"), which manages undertakings for collective investment (the "2010 Law") and an Alternative Inve

+352 Z29 UV 221.
Hong Kong: UBP Asset Management Asia Limited ("UBP AM Asia") is licensed with the Securities and Futures Commission (CE No.: AOB278) to carry out Type 1 – Dealing in Securities, Type 4 – Advising on Securities and Type 9 – Asset Management regulated activities. The document is intended only for Institutional, Corporate or Individual Professional Investors and not for public distribution. The contents of this document have not been reviewed by the Securities and Futures Commission ("SFC") in Hong Kong, This product is not authorized by the SFC. The contents of this document and any attachments/links contained in it are for general information only and are not advisor. The information soccount your specific investment of legicities, financial situation and investment needs and is not designed as a substitute for professional advice. You should seek independent professional advice regarding the suitability of an investment product, taking into account your specific investment objectives, financial situation and investment needs before making an investment. The contents of this document and any attachments/links contained in it have been obtained from sources believed to be reliable, but not guaranteed.

Singapore: This document is intended only for (a) accredited investors as defined under section 4A(1)(a) of the Securities and Futures Act 2001 of Singapore ("SFA") read with regulation 2 of the Securities and Futures (Classes of Investors) Regulations 2018, and (b) institutional investors

Singapore: This document is intended only for (a) accredited investors as defined under section A4(1)(a) of the SEA rad a Futures (Classes of Investors) Regulations 2018 and 50 in Securities and Futures (Posses) Regulations 2018 and 50 in Securities and Futures (Posses) Regulations 2018 may be satisfied, only persons who have expressly consented (or are deemed to have consented) to being treated as accredited investors can be considered to be accredited investors. Persons other than accredited investors or a be considered to be accredited investors. Persons other than accredited investors can be considered to be accredited investors. Persons other than accredited investors or institutional investors under the SFA must not act upon or rely upon any of the information in this document. This document has not been registered as accredited investors by, the Monetary Authority of Singapore (MASF). Accordingly, this document and any other document or material in connection with the offer or sale, or invitation for subscription or purchase, of this product may not be circulated or distributed, nor may the product be offered or sold, or be made the subject of an invitation for subscription or purchase, whether directly or indirectly, to persons in Singapore other than (j) to institutional investors under Section 2754 or 304 of the SFA, (ii) to relevant persons pursuant to Section 2756 and in accordance with the conditions specified in Section 2756 (1) or 305(1), or any person pursuant to Section 2756 (1) or 305(2) of the SFA, and in accordance with the conditions specified in Section 2756 (1) or 305(1) or 30

² High Water-Mark is the highest peak in value that the investment fund has reached

³We remind you that depending on the country, certain share classes may or may not be registered. Please inform yourself about them before any subscription. Subscriptions to shares of the Fund can only be made on the basis of the current Key Information Document (KID) or Key Investor Information Document (KID as appropriate), the full prospectus of the Fund, accompanied by the latest available audited annual report and the latest semi-annual report, if published thereafter and available from the fund's headquarters, the general distributor (Union Bancaire Privée, UBP SA, Geneva), or from the local representative for their country.

⁴ Other share classes are available