This is a marketing communication. Please refer to the prospectus of the Fund and to the KIID before making any final investment decisions.

# **Allianz Europe Equity Growth** Select - R - EUR

Fund for large-capitalized growth stocks from Europe



## **Investment Objective**

The fund concentrates on European growth stocks that have a minimum market capitalization of 5 billion EUR at the time of purchase. The fund includes environmental and social factors in its investment decisions and engages specifically with high carbon emitters in order to promote climate consciousness. The investment objective is to achieve long-term capital growth.

### **Fund Manager**



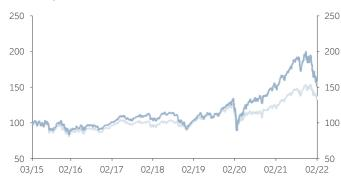


Thorsten Winkelmann Giovanni Trombello (since 05/02/2013)

(since 05/12/2020)

## Performance

#### Since Inception 1



Fund (base value = 100) Benchmark (base value = 100)

## Performance History (%)<sup>1</sup>

	YTD	1M	3M	6M	1Y	3Y	3Y p.a.	5Y	5Y p.a.	S. Inc.	S. Inc. p.a.	2017	2018	2019	2020	2021
Fund	-19.19	-6.02	-16.19	-17.45	5.28	52.86	15.20	56.90	9.43	57.85	6.80	14.44	-16.29	37.02	15.67	33.89
Benchmark	-9.71	-2.25	-5.39	-5.70	14.88	36.45	10.92	43.76	7.53	38.37	4.79	8.33	-9.00	31.61	0.58	26.75

Past performance does not predict future returns.

## **Key Information**

ISIN / German security no.	LU1173934966 / A14 MUC
Bloomberg Ticker / Reuters Ticker	ALZEGSR LX / ALLIANZGI01
Benchmark	S&P Europe Large Cap Growth Total Return Net (in EUR)
EU SFDR Category <sup>2</sup>	Article 8
Management company	Allianz Global Investors GmbH
Custodian bank	State Street Bank International GmbH - Luxembourg branch
Launch date	03/23/2015
Net assets	1,104.81 mn. EUR
Share class volume	4.97 mn. EUR
Financial year end	9/30/
Distribution frequency	annually
Registered for sale in	AT, BE, CH, CL, CZ, DE, DK, FI, FR, GB, HK, HR, IE, LU, MO, NL, NO, PL, SE, SG, SK

## **Risk/ Return Ratios**

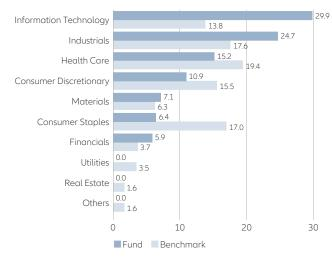
	3 Years	5 Years
Alpha (%)	4.28	1.90
Beta	1.18	1.19
Coefficient of correlation	0.93	0.93
Information ratio	0.57	0.29
Sharpe ratio <sup>3</sup>	0.84	0.59
Treynor ratio	13.23	8.25
Tracking error (%)	7.50	6.62
Volatility (%) <sup>4</sup>	18.65	16.76
Active share (%) <sup>5</sup>		69.66

#### Annual Performance (%)<sup>1</sup>

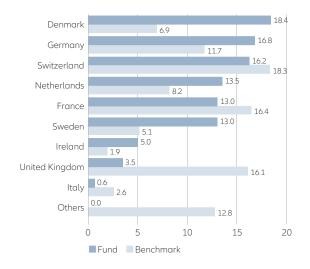
	Fund	Benchmark
03/23/2015 - 02/29/2016	-11.05	-12.69
02/29/2016 - 02/28/2017	13.11	10.24
02/28/2017 - 02/28/2018	5.90	0.49
02/28/2018 - 02/28/2019	-3.08	4.85
02/28/2019 - 02/29/2020	12.83	10.42
02/29/2020 - 02/28/2021	28.68	7.57
02/28/2021 - 02/28/2022	5.28	14.88

# Portfolio Structure <sup>6</sup>

## Sector Breakdown (%)



## Country/Location Breakdown (%)



## Fee Structure

All-in fee in % p.a. <sup>7</sup>	currently 1.05 (max. 1.45)		
TER (%) <sup>8</sup>	1.10		

## Top 9 Holdings (%)

ASML HOLDING NV	9.46
NOVO NORDISK A/S-B	6.59
DSV A/S	6.32
SIKA AG-REG	5.70
INFINEON TECHNOLOGIES AG	5.23
LVMH MOET HENNESSY LOUIS VUI	4.38
PARTNERS GROUP HOLDING AG	4.27
ADYEN NV	4.00
KINGSPAN GROUP PLC	3.59
Total	49.54

# Opportunities

- + High return potential of stocks in the long run
- + Investments specifically in the European stock market
- + Growth stocks outperform in some phases
- + Concentrated portfolio focusing on large-caps
- + Focus on sustainable investments
- + Possible extra returns through single security analysis and active management

## Risks

- High volatility of stocks, losses possible. The volatility of fund unit prices may be strongly increased.
- Underperformance of the European stock market possible
- Growth stocks may underperform at times
- Restricted potential exposure to small caps
- Sustainability approach narrows the investment universe
- Success of single security analysis and active management not guaranteed

# FOR FUND DISTRIBUTORS AND PROFESSIONAL INVESTORS ONLY

- 1) Calculated at the net asset value, excl. front-end load, distributions reinvested. Calculation according to method as defined by BVI, the German Fund Companies Association. Any front-end loads reduce the capital employed and the performance.
- 2) SFDR: EU Sustainable Finance Disclosure Regulation. Information accurate at time of publishing
- 3) The Sharpe ratio states the relationship between the return generated by the fund and the investment risk. The fund's excess return versus the risk-free market rate is compared to volatility. Negative values are not meaningful.
- 4) Volatility measures the fluctuation range of the fund's performance over a specified period of time.
- 5) Measure of the proportion of fund assets that is invested differently from the benchmark
- 6) This is for guidance only and not indicative of future allocation.
- 7) The all-in fee includes the expenses previously called management, administration and distribution fees. Any payment of a trail fee by the management company to a distribution partner will be effected from the all-in fee.
- 8) TER generally: Total cost (except transaction costs) charged to the fund during the last financial year. TER for funds-of-funds: The costs incurred by the fund itself (except transaction costs). Since the fund held other investment units ("target funds") in the reporting period, further costs, charges and fees may have been incurred at the level of the target fund.

#### Disclaimer

Investing involves risk. The value of an investment and the income from it may fall as well as rise and investors might not get back the full amount invested. Allianz Europe Equity Growth Select is a sub-fund of Allianz Global Investors Fund SICAV, an openended investment company with variable share capital organised under the laws of Luxembourg. The value of the units/shares which belong to the Unit/Share Classes of the Sub-Fund that are denominated in the base currency may be subject to a strongly increased volatility. The volatility of other Unit/Share Classes may be different. Post performance does not predict future returns. If the currency in which the past performance shown may be higher or lower if converted into the investor resides, then the investor should be aware that due to the exchange rate fluctuations the performance shown may be higher or lower if converted into the investor's local currency. This is for information only and not to be construed as a solicitation or an invitation to make an offer, to conclude a contract, or to buy or sell any securities. The products or securities described herein may not be available for sale in all jurisdictions or to certain categories of investors. This is for distribution only as permitted by applicable law and in particular not available to residents and/or nationals of the USA. The investment opportunities described herein do not take into account the specific investment objectives, financial situation, knowledge, experience or specific needs of any particular person and are not guaranteed. The Management Company may decide to terminate the arrangements made for the marketing of its collective investment undertakings in accordance with applicable de-notification regulation. The views and opinions expressed herein, which are subject to change without notice, are those of the issuer companies at the time of publication. The data used is derived from various sources, and assumed to be correct and reliable at the time of publication. The conditions of any underlying offer or contract that may have been, or will be, made or concluded, shall prevail. For a free copy of the sales prospectus, incorporation documents, daily fund prices, key investor information, latest annual and semi-annual financial reports, contact the management company Allianz Global Investors GmbH in the fund's country of domicile, Luxembourg, or the issuer at the address indicated below or regulatory.allianzgi.com. Austrian investors may also contact the Austrian information agent Allianz Investmentbank AG, Hietzinger Kai 101-105, A-1130 Vienna. Please read these documents, which are solely binding, carefully before investing. This is a marketing communication issued by Allianz Global Investors GmbH, www.allianzgi.com, an investment company with limited liability, incorporated in Germany, with its registered office at Bockenheimer Landstrasse 42-44, 60323 Frankfurt/M, registered with the local court Frankfurt/M under HRB 9340, authorised by Bundesanstalt für Finanzdienstleistungsaufsicht (www.bafin.de). Allianz Global Investors GmbH has established branches in the United Kingdom, France, Italy, Spain, Luxembourg, Sweden, Belgium and the Netherlands. Contact details and information on the local regulation are available here (www.allianzgi.com/Info). The Summary of Investor Rights is available in English, French, German, Italian and Spanish at https://regulatory.allianzgi.com/en/investors-rights. The duplication, publication, or transmission of the contents, irrespective of the form, is not permitted; except for the case of explicit permission by Allianz Global Investors GmbH.