This is a marketing communication. Please refer to the prospectus of the Fund and to the KIID before making any final investment decisions.

# Allianz Best Styles Pacific Equity -IT8 (H-EUR) - EUR

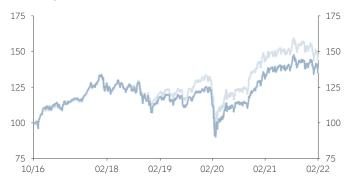
Fund for stocks from the Pacific region with diversified investment style approach

## **Investment Objective**

The fund concentrates on the Pacific equity markets. These include the markets in China, Hong Kong, Singapore, Japan, Australia, and New Zealand. Depending on the market situation, fund management may follow different investment styles when selecting single stocks or may broadly diversify the underlying investment style orientations. The fund's investment objective is to attain capital growth over the long-term.

# Performance

#### Since Inception <sup>1</sup>



Fund (base value = 100) Benchmark (base value = 100)

#### Performance History (%)<sup>1</sup>

|           | YTD   | 1M    | 3M    | 6M    | 1Y   | 3Y    | 3Y p.a. | 5Y    | 5Y p.a. | S. Inc. | S. Inc. p.a. | 2017    | 2018  | 2019  | 2020 | 2021  |
|-----------|-------|-------|-------|-------|------|-------|---------|-------|---------|---------|--------------|---------|-------|-------|------|-------|
| Fund      | -4.16 | -0.09 | -0.91 | -3.10 | 4.20 | 15.94 | 5.05    | 21.77 | 4.02    | 36.35   | 5.91         | 18.04 - | 16.35 | 13.74 | 1.59 | 13.79 |
| Benchmark | -5.09 | -0.48 | -2.59 | -4.17 | 2.07 | 20.54 | 6.43    | 32.20 | 5.74    | 45.61   | 7.21         | 18.47 - | 13.06 | 17.18 | 5.57 | 11.33 |

Annual Performance (%)<sup>1</sup>

10/05/2016 - 02/28/2017

02/28/2017 - 02/28/2018

02/28/2018 - 02/28/2019

02/28/2019 - 02/29/2020

02/29/2020 - 02/28/2021

02/28/2021 - 02/28/2022

Past performance does not predict future returns

### **Key Information**

| ISIN / German security no.        | LU1480530226 / A2A QLF                                   |
|-----------------------------------|--|
| Bloomberg Ticker / Reuters Ticker | ABSPIT8 LX / ALLIANZGI01                                 |
| Benchmark                         | MSCI Pacific Total Return Net (hedged into EUR)          |
| EU SFDR Category <sup>2</sup>     | Article 6  |
| Management company                | Allianz Global Investors GmbH                            |
| Custodian bank                    | State Street Bank International GmbH - Luxembourg branch |
| Launch date                       | 10/05/2016   |
| Net assets                        | 158.02 mn. EUR   |
| Share class volume                | 97.87 mn. EUR  |
| Financial year end                | 9/30/  |
| Accumulation on 12/31/2017        | 6.80 EUR   |
| Min. investment (prospectus)      | 4,000,000 EUR  |
| Registered for sale in            | DE, LU, NL   |

# Risk/ Return Ratios

|                               | 3 Years | 5 Years |
|-------------------------------|---------|---------|
| Alpha (%)                     | -1.37   | -1.72   |
| Beta                          | 0.99    | 1.00    |
| Coefficient of correlation    | 0.99    | 0.99    |
| Information ratio             | -0.63   | -0.85   |
| Sharpe ratio <sup>3</sup>     | 0.40    | 0.34    |
| Treynor ratio                 | 5.60    | 4.40    |
| Tracking error (%)            | 2.18    | 2.03    |
| Volatility (%) <sup>4</sup>   | 13.87   | 13.03   |
| Active share (%) <sup>5</sup> |         | 40.21   |



#### **Fund Manager**

Allianz (II)

**Global Investors** 

Erik Mulder (since 03/18/2015)

> Fund 11.97

> 13.38

-7.37

-4.53

16.54

4.20

Benchmark

1014

14.30

-4.05

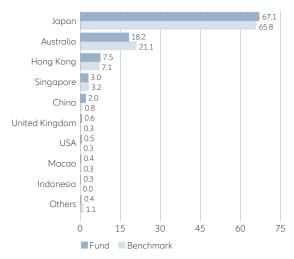
-1.65

20.07

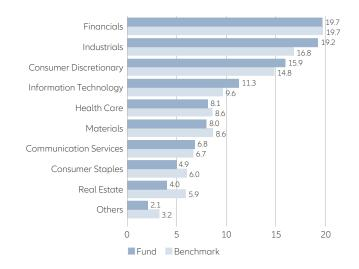
2.07

# Portfolio Structure <sup>6</sup>

# Country/Location Breakdown (%)



#### Sector Breakdown (%)



# Fee Structure

| Front-end load (%) <sup>7</sup>   | currently 0.00 (max. 2.00) |
|-----------------------------------|----------------------------|
| All-in fee in % p.a. <sup>7</sup> | 0.70                       |
| TER (%) <sup>8</sup>              | 0.70                       |

# Top 10 Holdings (%)

| TOYOTA MOTOR CORP            | 3.69  |
|------------------------------|-------|
| AIA GROUP LTD                | 2.51  |
| SONY GROUP CORP              | 2.50  |
| COMMONWEALTH BANK OF AUSTRAL | 2.36  |
| BHP GROUP LTD                | 1.98  |
| CSL LTD                      | 1.78  |
| KEYENCE CORP                 | 1.55  |
| TOKYO ELECTRON LTD           | 1.53  |
| MITSUBISHI UFJ FINANCIAL GRO | 1.51  |
| HONG KONG EXCHANGES & CLEAR  | 1.29  |
| Total                        | 20.70 |

# **Opportunities**

- + High return potential of stocks in the long run
- + Investments specifically in the Pacific equity market
- + Particular opportunities through best-styles approach
- + Currency gains against investor currency possible in unhedged unit classes
- + Broad diversification across numerous securities
- + Possible extra returns through single security analysis and active management

## Risks

- High volatility of stocks, losses possible. The volatility of fund unit prices may be strongly increased
- The Pacific equity market may underperform the global stock market
- Underperformance of best-style approach possible at times
- Currency losses against investor currency possible in unhedged unit classes
- Limited participation in the yield potential of single securities
- Success of single security analysis and active management not guaranteed

### FOR FUND DISTRIBUTORS AND PROFESSIONAL INVESTORS ONLY

- 1) Calculated at the net asset value, excl. front-end load, distributions reinvested. Calculation according to method as defined by BVI, the German Fund Companies Association. Any front-end loads reduce the capital employed and the performance.
- 2) SFDR: EU Sustainable Finance Disclosure Regulation. Information accurate at time of publishing.
- 3) The Sharpe ratio states the relationship between the return generated by the fund and the investment risk. The fund's excess return versus the risk-free market rate is compared to volatility. Negative values are not meaningful.
- 4) Volatility measures the fluctuation range of the fund's performance over a specified period of time.
- 5) Measure of the proportion of fund assets that is invested differently from the benchmark.
- 6) This is for guidance only and not indicative of future allocation.
- 7) If the acquisition of Fund units is subject to a sales charge, up to 100% of such sales charge may be collected by the distributor; the exact amount shall be mentioned by the distributor as part of the investment advisory process. This also applies to any payment by the Management Company of an ongoing distribution fee from the all-in fee to the distributor. The all-in fee includes the expenses previously called management, administration and distribution fees.
- 8) TER generally: Total cost (except transaction costs) charged to the fund during the last financial year. TER for funds-of-funds: The costs incurred by the fund itself (except transaction costs). Since the fund held other investment units ("target funds") in the reporting period, further costs, charges and fees may have been incurred at the level of the target fund.

#### Disclaimer

Investing involves risk. The value of an investment and the income from it may fall as well as rise and investors might not get back the full amount invested. Allianz Best Styles Pacific Equity is a sub-fund of Allianz Global Investors Fund SICAV, an openended investment company with variable share capital organised under the laws of Luxembourg. The value of the units/shares which belong to the Unit/Share Classes of the Sub-Fund that are denominated in the base currency may be subject to an increased volatility. The volatility of other Unit/Share Classes may be different and possibly higher. Past performance does not predict future returns. If the currency in which the past performance is displayed differs from the currency of the country in which the investor resides, then the investor should be aware that due to the exchange rate fluctuations the performance shown may be higher or lower if converted into the investor's local currency. This is for information only and not to be construed as a solicitation or an invitation to make an offer, to conclude a contract, or to buy or sell any securities. The products or securities described herein may not be available for sale in all jurisdictions or to certain categories of investors. This is for distribution only as permitted by applicable law and in particular not available to residents and/or nationals of the USA. The investment opportunities described herein do not take into account the specific investment objectives, financial situation, knowledge, experience or specific needs of any particular person and are not guaranteed. The Management Company may decide to terminate the arrangements made for the marketing of its collective investment undertakings in accordance with applicable de-notification regulation. The views and opinions expressed herein, which are subject to change

without notice, are those of the issuer companies at the time of publication. The data used is derived from various sources, and assumed to be correct and reliable at the time of publication. The conditions of any underlying offer or contract that may have been, or will be, made or concluded, shall prevail. For a free copy of the sales prospectus, incorporation documents, daily fund prices, key investor information, latest annual and semi-annual financial reports, contact the management company Allianz Global Investors GmbH in the fund's country of domicile, Luxembourg, or the issuer at the address indicated below or regulatory allianz gicom. Austrian investors may also contact the Austrian information agent Allianz Investmentbank AG, Hietzinger Kai 101-105, A-1130 Vienna. Please read these documents, which are solely binding, carefully before investing. This is a marketing communication issued by Allianz Global Investors GmbH, www.allianzgi.com, an investment company with limited liability, incorporated in Germany, with its registered office at Bockenheimer Landstrasse 42-44, 60323 Frankfurt/M, registered with the local court Frankfurt/M under HRB 9340, authorised by Bundesanstalt für Finanzdienstleistungsaufsicht (www.bafin.de). Allianz Global Investors GmbH has established branches in the United Kingdom, France, Italy, Spain, Luxembourg, Sweden, Belgium and the Netherlands. Contact details and information on the local regulation are available here (www.allianzgi.com/Info). The Summary of Investor Rights is available in English, French, German, Italian and Spanish at https://regulatory.allianzgi.com/en/investors-rights. The duplication, publication, or transmission of the contents, irrespective of the form, is not permitted; except for the case of explicit permission by Allianz Global Investors GmbH.