



ELEVA European Selection - Class A1

28/02/2025 Monthly report

Investment objective and approach

- Aiming to achieve superior long-term risk adjusted returns
- Investing primarily in European equities and equity related securities
- Conviction investing using bottom-up stock-picking
- Flexible, opportunistic, and pragmatic approach, with no sector/country bias and style/market cap agnostic
- Using a macroeconomic overlay to support sector positioning
- Recommended investment horizon : ≥ 5 years

Key figures

Net Asset Value	230.30€
Total Fund Assets	7 520 707 759 €

Risk Indicator

LOWER RISK HIGHER RISK						
1	2	3		5	6	7

Fund characteristics

Manager: Eric Bendahan

Legal structure: Luxembourg SICAV - UCITS

Fund launch date: 26/01/2015 Share class launch date: 09/02/2015

ISIN Code: LU1111642408 Bloomberg Ticker: EESFA1E LX Classification: European Equity

Benchmark: STOXX Europe 600 Net Return - SXXR

Reference currency: EUR
Distribution policy: Accumulation
Valuation frequency: Daily

Administrative information

Custodian: HSBC Continental Europe, Luxembourg
Fund admin: HSBC Continental Europe, Luxembourg
Management company: ELEVA Capital SAS
Subscription / redemption cutoff: 12:00 CET
Subscription / redemption settlement: T+2

Fees

Subscription fees: Up to 3% Redemption fees: 0% Management fees: 1.5%

Performance fees: 15% of the outperformance to the SXXR with a relative HWM over 5 rolling years

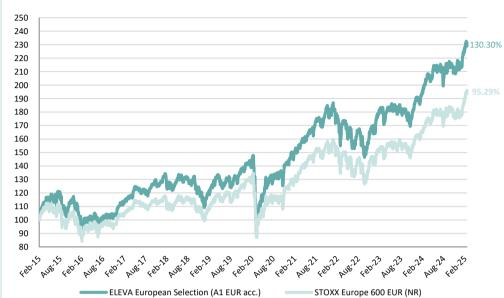
Contact

Axel Plichon, Head of Business Development axel.plichon@elevacapital.com

This document should be read in conjunction with the prospectus and relevant KIDs which are available on our website www.elevacapital.com.

Past performance is no guarantee of future results. The UCITS Fund does not benefit from any guarantee or protection, so the initial invested capital may not be fully repaid.

Performance Sources: ELEVA Capital



Calendar year performance **Cumulative performance** Index 2016 -1.16% 1 73% 1 month 1 75% 3.41% 2017 15.88% 10.58% 3 months 8.11% 9.48% 2018 -12.44% -10.77% 6 months 6.61% 6.74% 2019 26.01% 26.82% 9 months 8.74% 8.64% 2020 2.61% -1.99% 1 year 15.28% 15.64% 2021 27.60% 24.91% 36.00% 33.06% 3 vears 2022 -11.34% -10.64% 79.01% 67.33% 5 years 2023 16.54% 15.80% Since inception 130.30% 95.29%

Monthly Comment

11.68%

7.93%

2024

2025

European markets rallied in February helped by better-than-expected results across the board and increased expectations of an end to hostilities in Ukraine. Inflows into European equities helped sustain the outperformance of the asset class. However, an announcement of tariffs for European goods continues to be a possibility. ELEVA European Selection was up 1.75% vs an index up 3.41%, an underperformance of 166 bps.

8.79%

9.99%

Sector allocation had a slightly negative impact, due to the overweight in consumer discretionary and communication services and the underweight in consumer staples, but that was somewhat offset by the positive impact of technology, energy and real estate.

Stock picking was negative, particularly in financials, health care and technology. The lack of pure play defense names also hindered performance.

Rolls Royce had a very strong set of results and materially upgraded their free cash flow expectations in the short term and also in 2028. Siemens also positively surprised on their key Smart Infrastructure division, highlighting a potential turnaround in automation orders after a period of weakness. Banks (Barclays, Commerzbank, Intesa San Paolo) continued to rally with positive comments and upgrades in their capital return expectations. Unfortunately, we were too defensive in our financial allocation (with insufficient exposure) and stock picking was detrimental this month.

BE Semiconductor Industries disappointed on its outlook, with a lack of short-term recovery in its base business despite long term interest in their hybrid bonding solutions. **Cappemini** released disappointing guidance after two average years. **Publicis** delivered good results but was affected by profit warnings from peers. Some mega caps **(AstraZeneca, Nestle)** performed well but were not present enough in the portfolio this month.

Economic growth was decent in 2024, with low growth in Europe and in China balanced by an acceleration in the US. Falling inflation expectations reduce the risks of a Central Bank mistake. The macro environment was deteriorating last year, but we see now a modest inflection in Europe and a more material one in the Global and US indicator. Patience is needed in Europe for interest rates to have an impact on economic activity. In that environment, we believe that corporates will still be able to grow at a moderate pace. Value and cyclicals were at 47.7% and 52.1% of the fund respectively.

Since inception, ELEVA European Selection is up 130.30% vs an index up 95.29%, an outperformance of 3,501 bps.

ELEVA European Selection - Class A1

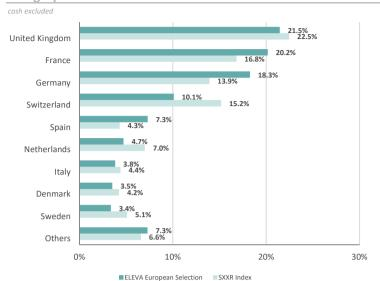
Portfolio analysis

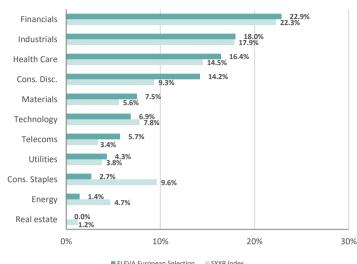
Geographic breakdown

Sector breakdown



Risk Indicators





Market capitalisation



	Fund	Benchmark
Active Weight	65.07%	
Volatility*	16.28%	16.27%
Beta*	0.97	
Tracking Error*	3.87%	
Sharpe ratio*	0.50	0.39
Sortino Ratio*	0.61	0.48
Information Ratio*	0.46	
		•
		* since inception

Top 5 Holdings

Company	Sector	Country	Weight	ESG Score**
NOVO NORDISK A/S-B	Health Care	Denmark	3.40%	69
SIEMENS AG-REG	Industrials	Germany	3.23%	64
SAP SE	Technology	Germany	2.99%	73
CIE FINANCIERE RICHEMONT-REG	Cons. Disc.	Switzerland	2.97%	63
BARCLAYS PLC	Financials	United Kingdom	2.74%	56

^{**} ELEVA proprietary score from 0 to 100

Top 3 contributors Top 3 detractors

Company	Absolute Contribution	Company	Absolute Contribution
ROLLS-ROYCE HOLDINGS PLC	36 bps	CAPGEMINI SE	-19 bps
SIEMENS AKTIENGESELLSCHAFT	26 bps	BE SEMICONDUCTOR INDUSTRIES N.V.	-16 bps
INTESA SANPAOLO S.P.A.	23 bps	ASML HOLDING NV	-12 bps

Additional data

Share class	Launch date	ISIN	Bloomberg Ticker	Distribution policy	NAV
A1 (EUR) dis.	08/06/2017	LU1543705286	ELESA1D LX	Distribution	176.36
A1 (USD) acc. Hdg	09/02/2015	LU1111642580	EESFA1U LX	Accumulation	266.02



ELEVA European Selection - Class A1

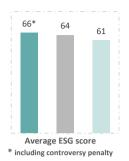


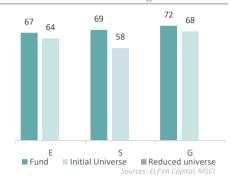
ESG data

Investment process Average ESG scores

Steps	nb of companies
Initial universe (financial criteria and existence of an ESG score)	809
1. Universe post Exclusions*	801
2. Universe reduced by 20% of issuers with the lowest ESG score	639
3. Portfolio post fundamental research**	59

- * For more information on the exclusions applicable to the fund, please refer to the ESG Policy and the Coal Policy available on the ELEVA website
- ** Fundamental analysis, ESG analysis & valuation





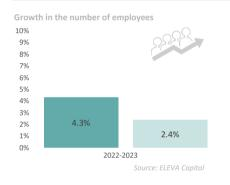
Best 3 ESG ratings

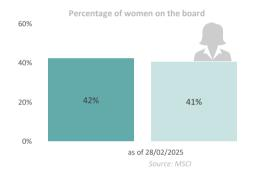
Worst 3 ESG ratings

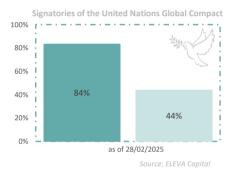
Name	Sector	Country	ESG Score
ASML HOLDING NV	Technology	Netherlands	83
SCHNEIDER ELECTRIC SE	Industrials	France	81
NATIONAL GRID PLC	Utilities	United Kingdom	80

Name	Sector	Country	ESG Score
SHELL PLC	Energy	United Kingdom	42
ROLLS-ROYCE HOLDINGS PLC	Industrials	United Kingdom	53
HEIDELBERGCEMENT AG	Materials	Germany	56

ESG Performances

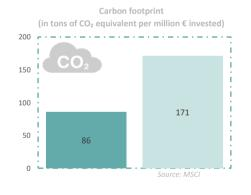






Carbon intensity (in tons of CO₂ equivalent per million € of sales) 200







Sustainable investments



Coverage rate of ESG indicators

	Growth in the number of employees	% women on the board	% Signatories of the United Nations Global Compact	Carbon intensity	Carbon footprint
Fund	95%	100%	100%	100%	100%
Initial universe	91%	98%	98%	98%	98%

Legal disclaimer

This document is distributed for information purposes only and is primarily intended for subscribers of the UCI(s) presented. This is by no means a marketing document, and can not be equated with a recommendation or investment advice. This document may not be copied, distributed or communicated, directly or indirectly, to another person without the express consent of Eleva Capital. The sources used to carry out this reporting are considered reliable, however Eleva Capital declines all responsibility for any omission, error or inaccuracy. Eleva Capital accepts no responsibility for any direct or indirect losses caused by the use of the information provided in this document. The information presented in this document is simplified, for more information please refer to the Key Information Document and the prospectus of the relevant UCI available on our website (www.elevacapital.com). The figures quoted relate to past years and past performance is not a reliable indicator of future performance. The STOXX Europe 600 Index is the intellectual property (including registered trademarks) of STOXX Limited, Zurich, Switzerland ("STOXX"), Deutsche Börse Group or their licensors, which is used under license. The ELEVA European Selection fund is neither sponsored nor promoted, distributed or in any other manner supported by STOXX, Deutsche Börse Group and their licensors, research partners or data providers do not give any warranty, and exclude any liability (whether in negligence or otherwise) with respect thereto generally or specifically in relation to any errors, omissions or interruptions in the STOXX Europe 600 Index or its data. The I share classes are not registered for marketing in Belgium and are offered under the private placement regime. The representative and paying agent in Switzerland is Société Générale, Paris, Zurich branch, Talacker 50, PO Box 5070, 8021 Zurich, Switzerland. The prospectus, the Key Information Document, the articles, and the annual and semi-annual reports are available free of charge from t

