

Allianz Enhanced Short Term Euro - WT - EUR

Fund for ultra short-term EUR bonds enhanced by fixed-income and FX Morningstar Rating^{™ 1} $\star \star \star$ investments

Ratings as of 01/31/2025

Investment Objective

The fund aims at generating an above average return with regard to the euro money market. The fund promotes investments that take into consideration environmental, social and corporate governance criteria. To generate additional income the fund can take on exposure to bonds and foreign currencies or corresponding derivatives, even if it does not hold any assets denominated in the currencies concerned.

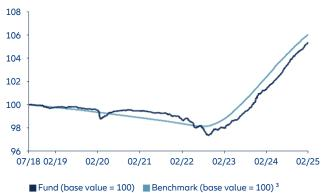


Fund Manager

Lars Dahlhoff (since 12/01/2012)

Performance

Since Inception²



Annual Performance (%)²

	Fund	Benchmark ³
07/10/2018 - 02/28/2019	-0.23	-0.23
02/28/2019 - 02/29/2020	-0.23	-0.41
02/29/2020 - 02/28/2021	-0.09	-0.47
02/28/2021 - 02/28/2022	-0.75	-0.53
02/28/2022 - 02/28/2023	-0.73	0.42
02/28/2023 - 02/29/2024	3.38	3.62
02/29/2024 - 02/28/2025	4.00	3.58

Performance History (%)²

	YTD	1M	3M	6M	1Y	3Y	3Y p.a.	5Y	5Y p.a.	S. Inc.	S. Inc. p.a.	2020	2021	2022	2023	2024
Fund	0.60	0.27	0.83	1.85	4.00	6.73	2.20	5.84	1.14	5.35	0.79	-0.15	-0.45	-1.18	3.14	3.74
Benchmark ³	0.46	0.21	0.74	1.60	3.58	7.78	2.53	6.71	1.31	6.02	0.88	-0.47	-0.51	-0.02	3.28	3.80

Past performance does not predict future returns.

Key Information

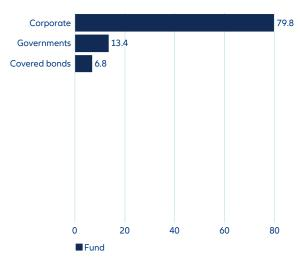
ISIN / German security no.	LU1846562301 / A2J PFQ
Bloomberg Ticker / Reuters Ticker	ALESTWT LX / ALLIANZGI01
Benchmark ³	€STR (in EUR)
EU SFDR Category ⁴	Article 8
Management company	Allianz Global Investors GmbH, Luxembourg
Investment manager	Allianz Global Investors GmbH
Custodian bank	State Street Bank International GmbH - Luxembourg branch
Launch date	07/10/2018
Net assets	301.90 mn. EUR
Share class volume	36.12 mn. EUR
Financial year end	9/30/
Min. investment (prospectus)	10,000,000 EUR
Registered for sale in	AT, CH, DE, FI, FR, GR, LU, MO, NL, PL, SK
Number of Holdings	89

Risk/ Return Ratios

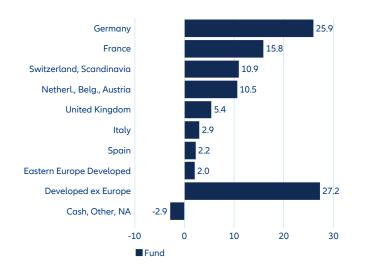
	3 Years	5 Years
Alpha (%)	-0.33	-0.17
Beta	1.34	1.07
Coefficient of correlation	0.73	0.70
Information ratio	-0.54	-0.27
Sharpe ratio ⁵	-0.52	-0.27
Treynor ratio	-0.34	-0.22
Tracking error (%)	0.61	0.61
Volatility (%) ⁶	0.87	0.85

Portfolio Structure⁷

Issuer/type of issue Breakdown (%) (weighted by duration)



Country/Location Breakdown (%) (weighted by market value)



Fee Structure

All-in fee in % p.a. ⁹	currently 0.18 (max. 0.42)
TER (%) ¹⁰	0.19

Top 10 Holdings (%) ⁸

Total	26.20
HAMBURG COMMERCIAL BANK EMTN VAR 05.12.2025	2.02
NATIONWIDE BLDG SOCIETY EMTN FIX 4.500% 01.11.2026	2.08
HAMBURG COMMERCIAL BANK EMTN PF FIX 1.375% 27.05.2025	2.20
THERMO FISHER SCIENTIFIC FIX 0.125% 01.03.2025	2.28
GOLDMAN SACHS GROUP INC EMTN FIX 1.250% 01.05.2025	2.34
BAYERISCHE LANDESBANK EMTN VAR 31.01.2026	2.49
LANDBK HESSEN-THUERINGEN EMTN FIX 0.375% 12.05.2025	2.65
LB BADEN-WUERTTEMBERG EMTN VAR 28.11.2025	2.69
LB BADEN-WUERTTEMBERG EMTN VAR 09.11.2026	2.83
TREASURY CERTIFICATES 364D ZERO 08.05.2025	4.62

Key Figures

Yield to worst (%) ¹¹	2.66
Yield to Maturity (%) ¹²	2.66
Eff. Duration incl. derivatives and cash	0.60
Average rating	A+
Average nominal return (%)	1.71

Allianz Enhanced Short Term Euro - WT - EUR

Opportunities

- Potential excess return over money market
- Relatively high degree of price stability
- Focus on sustainable investments
- Share classes in foreign currencies available
- Possible extra returns through single security analysis and active management

Risks

- Money market rates vary
- Short-term price declines cannot be ruled out
- Performance of share classes in foreign currencies may be weaker for euro investors
- Sustainability approach narrows the investment universe
- Success of single security analysis and active management not guaranteed

- © 2007 Morningstar, Inc., all rights reserved. The information given here: (1) is protected by copyright for Morningstar and/or its content providers; (2) may not be reproduced or distributed; and (3) is not guaranteed to be accurate, complete or up-to-date. Morningstar and its content providers assume no responsibility for any losses or damage that result from any use of the information provided. Past performance is not a guarantee of future results. To determine the Morningstar Rating, funds of a comparable group in issue for at least three years are considered. The long-term performance serves as a basis, taking into account fees and risk. As a result, the funds are awarded stars, which are calculated monthly: Top 10%: 5 stars; next 22.5%: 4 stars; middle 35%: 3 stars; next 22.5%: 2 stars; flop 10%: 1 star. A ranking, ratio ac award is a prior to a stars. rating or award is not an indicator of future performance and is subject to change over time.
- Calculated at the net asset value, excl. front-end load, distributions reinvested. Calculation according to method as defined by BVI, the German Fund Companies Association. The applicable front-end load is deducted from the capital invested and the indicated performance, otherwise performance is calculated net of annual 2) fees. Regarding abbreviations in the table heading; p.a. means Per Annum, s.inc means Since Inception.
- Benchmark history: until 30/09/2021 EONIA (in EUR), until 30/11/2018 EURO OVERNIGHT INDEX AVERAGE (EONIA) 3)
- This fund has been classified as an Article 8 under SFDR: EU Sustainable Finance Disclosure Regulation. Information accurate at time of publishing. Investors should take into account all the characteristics and/ or objectives of the fund as described in its prospectus and Key Investor Document (regulatory.allianzgi.com). 4)
- The Sharpe ratio states the relationship between the return generated by the fund and the investment risk. The fund's excess return versus the risk-free market rate is 5) compared to volatility. Negative values are not meaningful
- 6) Volatility measures the fluctuation range of the fund's performance over a specified period of time.
- This is for guidance only and not indicative of future allocation. 7)
- Securities mentioned in this document are for illustrative purposes only and do not constitute a recommendation or solicitation to buy or sell any particular security. 8)
- These securities will not necessarily be comprised in the portfolio by the time this document is disclosed or at any other subsequent date
- The all-in fee includes the expenses previously called management, administration and distribution fees. Any payment of a trail fee by the management company to a 9) distribution partner will be effected from the all-in fee.
- 10) TER generally: Total cost (except transaction costs) charged to the fund during the last financial year. TER for funds-of-funds: The costs incurred by the fund itself (except transaction costs). Since the fund held other investment units ("target funds") in the reporting period, further costs, charges and fees may have been incurred at the level of the target fund.
- 11) Represents the lowest potential yield that an investor could theoretically receive on the bond up to maturity if bought at the current price (excluding the default case of the issuer). The yield to worst is determined by making worst-case scenario assumptions, calculating the returns that would be received if worst-case scenario provisions, including prepayment, call or sinking fund, are used by the issuer (excluding the default case). It is assumed that the bonds are held until maturity and interest income is reinvested on the same conditions. Calculation is before currency hedging. The yield to worst is a portfolio characteristic; in particular, it does not reflect the actual fund income. The expenses charged to the fund are not taken into account. As a result, the yield to worst is not suitable as an indicator of the future performance of a bond fund. Forecasts are not a reliable indicator of future results.
- 12) The yield to maturity of a bond indicates what capital growth p.a. is theoretically possible up to maturity, if bought at the current price. In addition to coupon income, any price gains/losses up to repayment of the bond are taken into account. The yield to maturity of a fund is the weighted average of the yield to maturity of all the bonds that are held. It is assumed that the bonds are held until maturity and interest income is reinvested on the same conditions. The yield to maturity is a portfolio characteristic; in particular, it does not reflect the actual fund income. The expenses charged to the fund are not taken into account. As a result, the yield to maturity is not suitable as an indicator of the future performance of a bond fund.

Disclaimer

Investing involves risk. The value of an investment and the income from it may fall as well as rise and investors might not get back the full amount invested. Investing in fixed income instruments may expose investors to various risks, including but not limited to creditworthiness, interest rate, liquidity and restricted flexibility risks. Changes to the economic environment and market conditions may affect these risks, resulting in an adverse effect to the value of the investment. During periods of rising nominal interest rates, the values of fixed income instruments (including positions with respect to short-term fixed income instruments) are generally expected to decline. Conversely, during periods of declining interest rates, the values of these instruments are generally expected to rise. Liquidity risk may possibly delay or prevent account withdrawals or redemptions. Allianz Enhanced Short Term Enuro is a sub-fund of Allianz Global Investors Fund SICAV, an open-ended investment company with variable share capital organised under the laws of Luxembourg. Past performance does not predict future returns. If the currency in which the past performance shown may be higher or lower if converted into the investor's local currency. This is for information only and not to be construed as a solicitation or an invitation to make an offer, to conclude a contract, or to buy or sell any securities. The products or securities described herein may not be available for sale in all jurisdictions or to certain categories of investors. This is do not take into account the specific investment objectives, financial situation, knowledge, experience or specific needs of any particular person and are not guaranteed. The Management Company may decide to terminate the arrangements made for the marketing of its collective investment undertakings in accordance with applicable de-notification regulation. The views and opinions expressed herein, which are subject to change without notics, are those of the sisuer companies at the time of Investing involves risk. The value of an investment and the income from it may fall as well as rise and investors might not get back the full amount invested. Investing in fixed of explicit permission by Allianz Global Investors GmbH.