

THEAM Quant – Raw Materials Income

Sub-fund of THEAM Quant Luxembourg SICAV

Factsheet December 2024

Marketing Communication

Fund Overview

Fund management comment

Legal form	Sub-fund (the "Fund") of					
-	THEAM QUANT, UCITS SICAV					
	registered under Luxembourg law					
Launch date	Absorbed FCP 04 Aug 2016					
	SICAV 13 Mar 2019					
Fund Manager	Fabrice RICCI					
Total net assets as of 31 Dec 2024 (mln USD) 3.42						
Management Company	BNP Paribas Asset					
	Management Europe					
Capital protection	No capital guarantee					
Morningstar Category	EAA Fund Commodities - Broad Basket					

Investment Objective

The THEAM Quant - Raw Materials Income fund aims to generate a sustained income over the medium term through exposure to the commodity markets (ex-Agriculture and Livestock). It follows a quantitative non-directional strategy: BNP Paribas DR Alpha ex-Agriculture & Livestock Index (BNPIDRXA Index)

Investment strategy

Risk Indicator

2

3

4

The summary risk indicator is a guide to the level of risk of this Product compared to other Products. It shows how likely it is that the Product will lose money because of movements in the markets or because we are not

We have classified this Product as 3 out of 7, which is a medium-low risk

Be aware of currency risk. If the currency of your account is different from the currency of this Product, the payments you will get depend on the exchange rate between the two currencies. This risk is not considered in the indicator shown above.

5

Lower Risk

able to pay you

class.

1

- The strategy invests in commodity futures representing a sub-universe of the Bloomberg Commodity Index and is diversified between energy and base metals.

 For long positions, by commodity, futures contracts with the lowest carry cost/highest positive carry along the forward curves are selected by the S&P GSCI® Dynamic Roll methodology. Short positions are front-month futures that usually exhibit higher carry costs.

- The investment strategy captures the differential in carry costs between long and short positions.

Share class details - Share I EUR RH ACC

onare class details - onare r Eore	NIT AU
Base currency (of share class)	EUR
NAV (I EUR RH ACC)	107.75
Share class	Capitalisation
ISIN Code	LU1893660511
Bloomberg Code	THRMIEH LX
Cut-Off (CET)	D 12:00 (24-hr)
Min. initial subscription	100K \$ equiv
Management fees	0.24%
Other fees	0.25%
Subscription fees	0.01%
Performance fees	None
Total fees (ongoing charges)	0.50%
Passporting	France, Germany, Italy, UK

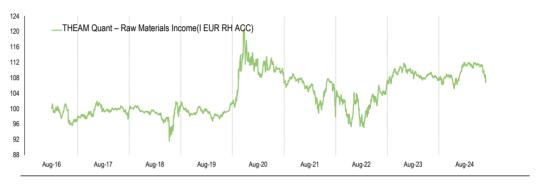
Higher Risk

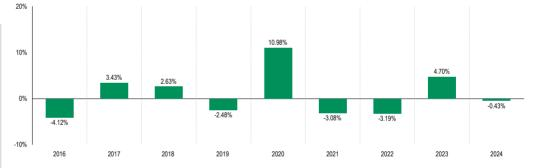
6

7

The underlying BNPIDRXA investment strategy lost -3.13% in December. The Bloomberg Commodity ex-Agriculture and Livestock Capped Index gained +1.01%. The MSCI AC World Index finished the month at -2.45% in December, driven by a decline in US indices due to the sharp rise in long-term yields and profit-taking after the Equity rally in November following the election of Donald Trump. In contrast, Emerging Equities outperformed in December. Beijing authorities announced plans to support consumption while the increase in tariffs envisaged by Donald Trump threatens the growth model based on investment and manufacturing production. Industrial Metals (-3.39%) and Silver (-6.00%) faced headwinds as the weak Chinese demand and fears of potential incoming US tariffs weighed on prices, furthered by a strong USD. Gold (-1.49%) was affected by more bearish sentiment on rate cutting. All commodities within the Energy sector preformed due to the larger-than-expected oil stock drawdown and the upped World Bank Chinese economic growth forecasts. Natural Gas (+9.86%) was driven by the forecast of colder weather throughout the US and the news that Russian Gas would no longer flow through Ukraine to Europe after the contract expired. As gas prices increased, the contango exhibited by the natural gas forward curve flattened, which was detrimental to the index performance.

Historical Performance and Risk Analysis (Share I EUR RH ACC)





	Cumulative F	Performance	Annualized Return		
	YTD	1 Year	3 Years	Since launch	
	Fund	Fund	Fund	Fund	
Performance	-0.43%	-0.43%	0.30%	0.89%	
Annualized Volatility	5.31%	5.34%	8.09%	8.12%	
Sharpe Ratio	-	-	-	-	
Max drawdown	-4.61%	-4.61%	-11.16%	-21.34%	

Historical Monthly Performance (Share I EUR RH ACC)

	Jan	Feb	Mar	Apr	May	Jun	Jul	Aug	Sep	Oct	Nov	Dec	Annual
2024	-0.67%	-0.87%	2.15%	-0.26%	-0.75%	0.71%	2.88%	0.12%	-1.18%	1.01%	-0.51%	-2.95%	-0.43%
2023	2.42%	0.77%	3.14%	-0.13%	1.27%	-1.50%	-0.51%	-0.49%	-0.60%	0.01%	0.92%	-0.61%	4.70%
2022	-5.59%	2.30%	-1.44%	-3.24%	-0.62%	6.34%	-7.34%	1.40%	2.88%	1.46%	1.87%	-0.46%	-3.19%
2021	-0.64%	-2.85%	1.69%	-0.87%	0.43%	-2.04%	0.05%	-0.80%	-4.61%	1.56%	4.65%	0.63%	-3.08%
2020	2.26%	1.38%	10.19%	3.70%	-3.76%	-1.23%	1.00%	-3.80%	3.28%	-0.30%	-1.66%	0.18%	10.98%
2019	-1.71%	-0.26%	-0.27%	-0.96%	1.22%	-0.26%	-0.12%	-0.78%	-0.34%	-0.26%	1.13%	0.16%	-2.48%
2018	-0.59%	1.50%	0.13%	-0.81%	-0.23%	-0.73%	0.82%	-0.89%	-1.18%	0.59%	-4.54%	9.05%	2.63%
2017	1.49%	0.60%	-0.57%	1.25%	0.91%	1.29%	-1.23%	0.29%	-0.45%	0.78%	-0.03%	-0.90%	3.43%
2016								-0.44%	-0.46%	0.73%	-1.70%	-2.28%	-4.12%

Performances are calculated with dividend reinvested (for the distributing share classes).

Source: Bloomberg, BNP Paribas. All data and performance are as of 31 Dec 2024, unless otherwise stated. Performance expressed net of fees. Past performance is not a reliable indicator of future results. For more details and before subscribing, please refer to the prospectus. These internal guidelines are mentioned for your information only and are subject to change. Prospectus and KIID guidelines will prevail. For more information, please visit: http://www.bnpparibas-am.com



THEAM Quant – Raw Materials Income

Sub-fund of THEAM Quant Luxembourg SICAV

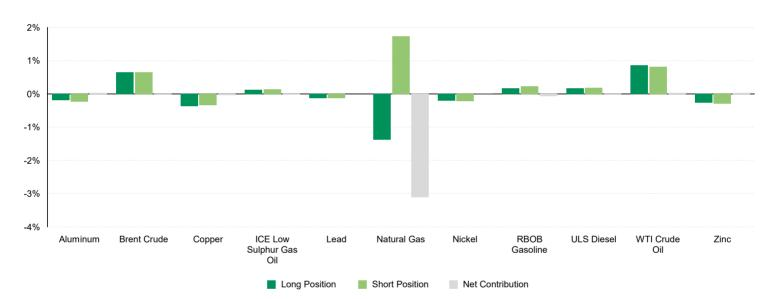
Factsheet December 2024

Marketing Communication

Strategy Composition

End of month long positions of	the strategy		End of month short positions of the strategy				
Commodity	Maturity	Weight	Commodity	Maturity	Weight		
Natural Gas	Mar-26	19.38%	Natural Gas	Mar-25	-21.37%		
Brent Crude	Mar-25	15.85%	Brent Crude	Mar-25	-15.78%		
WTI Crude Oil	Feb-25	15.54%	WTI Crude Oil	Mar-25	-15.45%		
Copper	Dec-25	12.60%	Copper	Mar-25	-12.45%		
Aluminum	Dec-26	10.32%	Aluminum	Mar-25	-10.29%		
Zinc	Mar-25	6.42%	Zinc	Mar-25	-6.39%		
Nickel	Dec-26	5.51%	Nickel	Mar-25	-5.47%		
ICE Low Sulphur Gas Oil	Apr-25	5.49%	ICE Low Sulphur Gas Oil	Mar-25	-5.47%		
RBOB Gasoline	Dec-25	4.61%	RBOB Gasoline	Mar-25	-4.64%		
ULS Diesel	Apr-25	4.17%	ULS Diesel	Mar-25	-4.18%		
Lead	Mar-25	1.79%	Lead	Mar-25	-1.79%		

Monthly Performance Attribution





THEAM Quant – Raw Materials Income

Sub-fund of THEAM Quant Luxembourg SICAV

Factsheet December 2024

Marketing Communication

Risks

Risk of capital loss: The sub-fund does not benefit from any guarantee or protection. The holder could then lose his entire capital.

Market Risk: Because of the sub-fund's investment strategy, its valuation during its life will depend on the evolution of the underlying indices that are «Long/Short» strategies. Therefore, the sub-fund's net asset value can decrease whereas commodity markets in general show a positive performance.

Risk related to a commodity futures index: All the underlying strategies incorporated in the sub-fund use commodity futures contracts indices, therefore the sub-fund is exposed to liquidity risks that are common to futures contracts trading. The sub-fund strategy components can evolve very differently from traditional markets (equity and bonds). Indeed, price changes on commodity futures are strongly related to current and future commodity production levels and to estimated natural reserves in the case of energy products. Geopolitical and climatic factors can alter offer and demand levels ie. can modify the expected scarcity of commodities in the market. These factors in particular have direct impacts on commodity prices and explain the decorrelation with traditional markets. However, the components of the sub-fund strategy can be very correlated when they belong to the same sector among the three major ones: energy, metals and agriculture. In addition, investors should be aware that any event that can affect the components of the sub-fund strategy (market and trading disruption...) can negatively impact t value of that sub-fund.

Model Risk: The allocation model used by the Strategy Index is based on term structure strategies. It is therefore possible that the model is not fully efficient, as the identified market opportunities may prove ineffective. The use this model is consequently not a guarantee for future results of the Strategy Index.

The full list of risks linked to the sub-fund can be found in the prospectus

Glossary

Commodities Broad Basket: Broad-basket portfolios can invest in a diversified basket of commodity goods including but not limited to grains, minerals, metals, livestock, cotton, oils, sugar, coffee, and cocoa. Investment can be made directly in physical assets or commodity-linked derivative instruments, such as commodity swap agreements. Source: Morningstar ©2017 Morningstar, Inc. All Rights Reserved.

Net Asset Value - Represents the net assets of the fund (ex-dividend) divided by the total number of shares issued by the fund.

Volatility - Illustrates the dispersion of the fund's realized daily returns around the average daily return, indicating how volatile the fund's return is over time. The higher the number the more volatile the fund's returns. UCITS V - "UCITS" or "undertakings for the collective investment in transferable securities" are investment funds regulated at European Union level. They account for around 75% of all collective investments by small investors in Europe. The legislative instrument covering these funds is Directive 2014/91/FU.

Ongoing Charges - The ongoing charges figure is based on the fund's expenses during the previous year. It excludes transaction costs and performance fees incurred by the fund.

Disclaimer

BNP PARIBAS ASSET MANAGEMENT Europe, "the investment management company," is a simplified joint stock company with its registered office at 1 boulevard Haussmann 75009 Paris, France, RCS Paris 319 378 832, registered with the "Autorité des marchés financiers" under number GP 96002.

This material is issued and has been prepared by the investment management company. It contains opinions and statistical data that are considered lawful and correct on the day of their publication according to the economic and financial environment at the time. This document does not constitute investment advice or form part of an offer or invitation to subscribe for or to purchase any financial instruments nor shall it or any part of it form the basis of any contract or commitment whatsoever.

This document is provided without knowledge of an investors' situation. Prior to any subscription, investors should verify in which countries the financial instruments referred to in this document refers are registered and authorised for public sale. In particular financial instruments cannot be offered or sold publicly in the United States. Investors considering subscriptions should read carefully the most recent prospectus and Key Investor Information Document (KIID) agreed by the regulatory authority, available on the website. Investors are invited to consult the most recent financial instruments with a ealso available on the website. Investors are invited to consult the most recent financial reports, which are also available on the website. Investors are invited to consult the financial instruments will achieve its investment objectives. Their value can decrease as well as increase. In particular, changes in currency exchange rates may affect the value of an investment. Performance is shown net of management fees and is calculated using global returns with time factored in, with net dividends and reinvested interest, and does not include subscription-redemption fees, exchange rate fees or tax. Past performance is not a guarantee of future results.

All information referred to in the present document is available on www.bnpparibas-am.com.

For funds authorized for marketing in Switzerland or from Switzerland, prospectuses, key investor information documents, articles of association, annual or semi-annual reports can be obtained free of charge from the representative agent in Switzerland, BNP Paribas (Suisse) SA, 2, place de Hollande, CH-1204 Genève; Payment Agency services are provided by BNP Paribas Securities Services, Paris, Zurich branch, 16, Selnaustrasse, 8002 Zurich. Switzerland.

BNPP or its affiliates may own shares of the fund for a variety of purposes including but not limited to facilitating the management of inflows and outflows of the funds and seeding the fund during the early stages of its growth.