Allianz Global Intelligent Cities - AT - USD





Investment Objective

The fund concentrates on the global markets for equities and bonds focusing on companies that drive the evolution of intelligent cities and connected communities. Its investment objective is to attain income and capital growth over the long-term.

Fund Manager

Stephen Jue (since 06/24/2019)

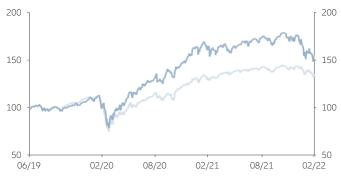
James Chen (since 03/10/2021)

Justin Kass (since 03/10/2021)

David Oberto (since 03/10/2021)

Performance





Annual Performance (%) 1

| | Fund | Benchmark ² |
|-------------------------|-------|------------------------|
| 06/24/2019 - 02/29/2020 | -0.60 | -0.91 |
| 02/29/2020 - 02/28/2021 | 61.17 | 30.25 |
| 02/28/2021 - 02/28/2022 | -3.12 | 4.46 |

Fund (base value = 100) Benchmark (base value = 100) ²

Performance History (%) 1

| | YTD | 1M | 3M | 6M | 1Y | S. Inc. | S. Inc. p.a. | 2019 2020 2021 |
|------------------------|--------|-------|--------|--------|-------|---------|--------------|------------------|
| Fund | -11.77 | -0.83 | -10.80 | -10.50 | -3.12 | 55.20 | 17.80 | 5.60 47.06 13.26 |
| Benchmark ² | -6.13 | -2.16 | -3.54 | -5.29 | 4.46 | 34.83 | 11.78 | 9.01 16.25 13.34 |

Past performance does not predict future returns.

Key Information

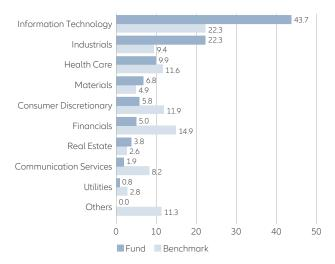
| ISIN / German security no. | LU1992135399 / A2P KLA |
|-----------------------------------|---|
| Bloomberg Ticker / Reuters Ticker | AGICATU LX |
| Benchmark ² | 70% MSCI AC World (ACWI) Total Return Net + 30% BLOOMBERG BARCLAYS Global Aggregate (in USD) |
| EU SFDR Category ³ | Article 6 |
| Management company | Allianz Global Investors GmbH |
| Investment manager | Allianz Global Investors U.S. LLC & Allianz Global Investors U.S. LLC |
| Custodian bank | State Street Bank International GmbH - Luxembourg branch |
| Launch date | 06/24/2019 |
| Net assets | 203.63 mn. EUR |
| Share class volume | 51.88 mn. USD |
| Financial year end | 9/30/ |
| Registered for sale in | AE, BN, CH, DE, ES, FR, GB, HK, IT, LU, MO, PT, SG |

Risk/ Return Ratios

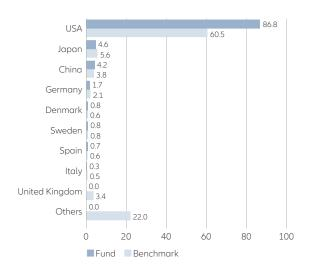
| Active share (%) ⁴ | 90.51 |
|-------------------------------|-------|
|-------------------------------|-------|

Portfolio Structure ⁵

Sector Breakdown (%)



Country/Location Breakdown (%)



Fee Structure

| Front-end load (%) ⁶ | 5.00 |
|-----------------------------------|----------------------------|
| All-in fee in % p.a. ⁶ | currently 1.65 (max. 1.90) |
| TER (%) 7 | 1.75 |

Top 10 Holdings (%)

| MARVELL TECHNOLOGY INC | 1.81 |
|--------------------------|-------|
| ANALOG DEVICES INC | 1.77 |
| NXP SEMICONDUCTORS NV | 1.77 |
| MOTOROLA SOLUTIONS INC | 1.71 |
| GENERAC HOLDINGS INC | 1.70 |
| FREEPORT-MCMORAN INC | 1.69 |
| APPLIED MATERIALS INC | 1.67 |
| AVANTOR INC US05352A1007 | 1.62 |
| DAIKIN INDUSTRIES LTD | 1.62 |
| KEYSIGHT TECHNOLOGIES IN | 1.61 |
| Total | 16.97 |
| | |

Opportunities

- + High return potential of stocks in the long run
- Interest income on bonds, capital gains opportunities on declining interest rates
- + Investments specifically in the area of the evolution of intelligent cities and connected communities
- Possible extra returns through single security analysis and active management
- + Broad diversification across numerous securities
- Potential currency gains with share classes not hedged against investor currency

Risks

- High volatility of stocks, losses possible. The volatility of fund unit prices may be strongly increased.
- Interest rates vary, bonds suffer price declines on rising interest rates
- Underperformance of the investment theme possible
- Success of single security analysis and active management not guaranteed
- Limited participation in the potential of individual securities
- Potential currency losses with share classes not hedged against investor currency

FOR FUND DISTRIBUTORS AND PROFESSIONAL INVESTORS ONLY

- 1) Calculated at the net asset value, excl. front-end load, distributions reinvested. Calculation according to method as defined by BVI, the German Fund Companies Association. Any front-end loads reduce the capital employed and the performance.
- 2) Benchmark history: until 09/03/2021 MSCI AC World (ACWI) Total Return Net (in USD)
- 3) SFDR: EU Sustainable Finance Disclosure Regulation. Information accurate at time of publishing.
- 4) Measure of the proportion of fund assets that is invested differently from the benchmark.
- 5) This is for guidance only and not indicative of future allocation
- 6) If the acquisition of Fund units is subject to a sales charge, up to 100% of such sales charge may be collected by the distributor; the exact amount shall be mentioned by the distributor as part of the investment advisory process. This also applies to any payment by the Management Company of an ongoing distribution fee from the all-in fee to the distributor. The all-in fee includes the expenses previously called management, administration and distribution fees.
- 7) TER generally: Total cost (except transaction costs) charged to the fund during the last financial year. TER for funds-of-funds: The costs incurred by the fund itself (except transaction costs). Since the fund held other investment units ("target funds") in the reporting period, further costs, charges and fees may have been incurred at the level of the target fund.

Disclaimer

Investing involves risk. The value of an investment and the income from it may fall as well as rise and investors might not get back the full amount invested. Investing ir fixed income instruments may expose investors to various risks, including but not limited to creditworthiness, interest rate, liquidity and restricted flexibility risks. Changes to the economic environment and market conditions may affect these risks, resulting in an adverse effect to the value of the investment. During periods of rising nominal interest rates, the values of fixed income instruments (including positions with respect to short-term fixed income instruments) are generally expected to decline. Conversely, during periods of declining interest rates, the values of these instruments are generally expected to rise. Liquidity risk may possibly delay or prevent account withdrawals or redemptions. Allianz Global Intelligent Cities is a sub-fund of Allianz Global Investors Fund SICAV, an open-ended investment company with variable share capital organised under the laws of Luxembourg. The value of the units/shares which belong to the Unit/Share Classes of the Sub-Fund that are denominated in the base currency may be subject to a strongly increased volatility. The volatility of other Unit/Share Classes may be different. Past performance does not predict future returns. If the currency in which the past performance is displayed differs from the currency of the country in which the investor resides, then the investor should be aware that due to the exchange rate fluctuations the performance shown may be higher or lower if converted into the investor's local currency. This is for information only and not to be construed as a solicitation or an invitation to make an offer, to conclude a contract, or to buy or sell any securities. The products or securities described herein may not be available for sale in all jurisdictions or to certain categories of investors. This is for distribution only as permitted by applicable law and in particular not available to residents and/or nationals of the USA. The investment opportunities described herein do not take into account the specific investment objectives, financial situation,

knowledge, experience or specific needs of any particular person and are not guaranteed. The Management Company may decide to terminate the arrangements made for the marketing of its collective investment undertakings in accordance with applicable de-notification regulation. The views and opinions expressed herein, which are subject to change without notice, are those of the issuer companies at the time of publication. The data used is derived from various sources, and assumed to be correct and reliable at the time of publication. The conditions of any underlying offer or contract that may have been, or will be, made or concluded, shall prevail. For a free copy of the sales prospectus, incorporation documents, daily fund prices, key investor information, latest annual and semi-annual financial reports, contact the management company Allianz Global Investors GmbH in the fund's country of domicile, Luxembourg, or the issuer at the address indicated below or regulatory.allianzgi.com. Austrian investors may also contact the Austrian information agent Allianz Investmentbank AG, Hietzinger Kai 101-105, A-1130 Vienna. Please read these documents, which are solely binding, carefully before investing. This is a marketing communication issued by Allianz Global Investors GmbH, www.allianzgi.com, an investment company with limited liability, incorporated in Germany, with its registered office at Bockenheimer Landstrasse 42-44, 60323 Frankfurt/M, registered with the local court Frankfurt/M under HRB 9340, authorised by Bundesanstalt für Finanzdienstleistungsaufsicht (www.bafin.de). Allianz Global Investors GmbH has established branches in the United Kingdom, France, Italy, Spain, Luxembourg, Sweden, Belgium and the Netherlands. Contact details and information on the local regulation are available here (www.allianzgi.com/Info). The Summary of Investor Rights is available in English, French, German, Italian and Spanish at https://regulatory.allianzgi.com/en/investors-rights. The duplication, publication, or transmission of the contents, irrespective of the form, is not permitted; except for the case of explicit permission by Allianz Global Investors GmbH