

### Investment objective

Through a discretionary strategy, the Sub-Fund seeks to benefit, throughout the recommended investment period of more than three years, from the performance of the Euro-denominated high-yield bonds market, from issuers of the private sector. Investors' attention is drawn to the fact that the management style is discretionary and integrates environmental, social / societal and governance (ESG) criteria. The portfolio composition will not attempt replicate the composition of a to benchmark index from a geographical or sectorial perspective. Even so, the Bloomberg Euro High Yield BB Rating may be used as ex-post benchmark indicator. To achieve its investment objective, the investment strategy is based on active discretionary management.

### **Financial characteristics**

NAV (€)	108.87
Net assets (€M)	117
Number of issuers Average modified duration Net modified duration Average maturity (years) Average yield Average rating	104 2.89 2.89 5.41 5.63%

# Performance (from 28/09/2021 to 28/02/2025)



Sep-21 Apr-22 Nov-22 Jun-23 Jan-24 Aug-24 <sup>(1)</sup>Bloomberg Euro High Yield BB Rating

Performances since the fund's inception have been achieved on the basis of a management strategy that has been modified as of 25 January 2021. The fund's benchmark was changed on 25 January 2021.

### Annualised performances and volatilities (%)

	1 year	2 years	3 years	Since inception
N Share	+9.09	+9.34	+4.82	+2.58
Reference Index	+8.51	+8.54	+3.21	+1.32
N Share - volatility	1.98	2.60	3.79	3.78
Reference Index - volatility	1.42	2.20	3.49	3.43
Cumulative performances (%)				

#### Cumulative performances (%)

	1 month 3	months	YTD	1 year	2 years	3 years
N Share	+0.96	+2.33	+1.43	+9.09	+19.57	+15.17
Reference Index	+0.83	+1.95	+1.30	+8.51	+17.84	+9.96

### Calendar year performances (%)

	2024	2023
N Share	+8.86	+9.98
Reference Index	+7.73	+9.98
The performances are calculated net of any fees by DNCA FINANCE.		

### **Risk indicator**



Synthetic risk indicator according to PRIIPS. 1 corresponds to the lowest level and 7 to the highest level.

Main risks: risk of capital loss, interest-rate risk, risk relating to discretionary management, credit risk, inflation rate depreciation risk, counterparty risk, risk of investing in speculative grade bonds, risk related to investing in speculative securities, risk of investing in derivative instruments as well as instruments embedding derivatives, convertible securities risk, specific Risks linked to Convertible, Exchangeable and Mandatory Convertible Bonds, risk related to exchange rate, liquidity risk, high volatility risk, equity risk, specific risks of investing in contingent convertible bonds (Cocos), ESG risk, sustainability risk, bond risk 144A

Sharpe Ratio

Beta

Tracking error

Information Ratio

Correlation coefficient

Since

0.13

2.72%

0.72

0.46

0.79

inception

1 year

2.84

1.31%

0.75

0.44

1.05

3 years

0.62

2.78%

0.71

0.58

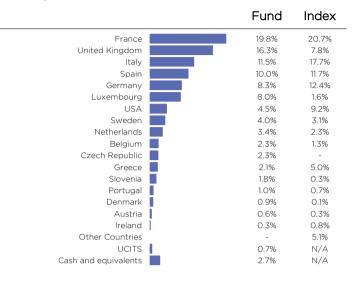
0.77



### Main positions<sup>+</sup>

	Weight
Zegona Finance PLC 6.75% 2029 (4.6)	3.01%
IHO Verwaltungs GmbH 7% 2031 (5.8)	2.94%
Loxam SAS 6.38% 2029 (6.1)	2.27%
Alstom SA PERP (4.7)	2.02%
INEOS Finance PLC 6.38% 2029 (3.1)	1.82%
Unibail-Rodamco-Westfield SE PERP (6.1)	1.81%
Vmed O2 UK Financing I PLC 5.63% 2032 (2.9)	1.76%
Ziggo Bond Co BV 6.13% 2032 (4.9)	1.70%
Telefonica Europe BV PERP (4.7)	1.47%
Telefonica Europe BV PERP (4.7)	1.43%
	20.23%

### Country breakdown



### Changes to portfolio holdings\*

In: Danske Bank A/S PERP (2.7). ELO SACA 6% 2029 (3.7). Loxam SAS 4.25% 2030 (6.1), UniCredit SpA PERP (4.8) and Verisure Holding AB 5.5% 2030 (5.1)

Out: Abertis Infraestructuras Finance BV PERP (5.7), Banco de Sabadell SA PERP (5.5), CECONOMY AG 6.25% 2030 (5), Credit Agricole SA PERP (6.2), Fnac Darty SA 6% 2030 (5.4), Intesa Sanpaolo SpA PERP (6.9), OI European Group BV 5.25% 2030 (6.4), Sigma Holdco BV 5.75% 2027 (2.7), Summer BidCo BV 10% 2030 (4), TK Elevator Holdco GmbH 6.63% 2029 (4.4) and Verisure Midholding AB 5.25% 2030 (5.1)

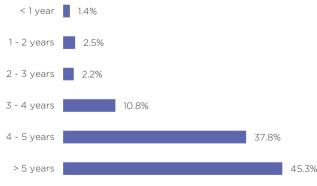
### Asset class breakdown

Corporate Bonds		97.1%
UCITS	0.7%	
CDS Index	-0.5%	
Cash and equivalents	2.7%	

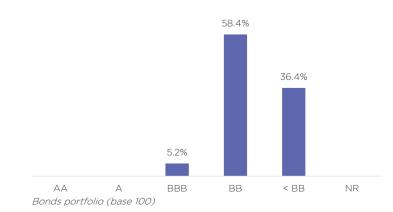
# Bonds portfolio composition and indicators

	Weight	Maturity (yrs)	Modified duration	Yield	Number of lines
Fixed rate bonds	56.93%	5.23	2.97	5.68%	61
Floating-rate bonds	20.23%	6.56	1.56	5.56%	28
Hybrid bonds	19.94%	4.76	4.04	5.58%	27
Total	97.10%	5.41	2.89	5.63%	116

### Maturity breakdown



### Rating breakdown



Bonds portfolio (base 100)

\*The figure between brackets represents the issuer's 'responsibility' score. Please refer to the Internal Extra-financial analysis page for the analysis methodology. Monthly management report | Data as of 28 February 2025



### Portfolio managers comments

February was a month of great insouciance in the credit market, which came as a surprise despite a generally gloomy economic backdrop. US macroeconomic indicators posted weaker-than-expected results (retail sales, housing, employment), while inflation remains a persistent concern. These disappointing results can be partly explained by unexpected seasonal factors, such as the California wildfires or extreme cold, but nonetheless contribute to the underperformance of US equities.

In Europe and the UK, economic data showed some signs of improvement, providing support for markets in these regions.

In terms of interest rates, although Jerome Powell has adopted a cautious stance, due to inflation, the market seems complacent and anticipates three rate cuts in 2025, which has led to downward pressure on US rates (between 20 and 30 basis points).

In addition, the threat of tariffs imposed by the Trump administration has taken shape: a 25% increase will be applied to products from Canada and Mexico from March 4, while Chinese products will be subject to an additional 10% surcharge. Europe could also be affected by these measures as early as April, increasing trade tensions. Geopolitical risk has also risen sharply, with negotiations between the United States and Russia concerning Ukraine, and the intransigent attitude of the American President towards his counterpart, Volodymyr Zelensky.

Against this backdrop of growing uncertainty, volatility increased, but the credit market proved resilient. In Europe, spreads tightened and ratings compressed. Investment grade performed +0.6%, while high yield gained +0.9%. In the United States, although spreads widened, performance remained solid due to rate movements: investment grade gained 2%, while high yield advanced by 0.7%.

Technical factors play a key role in this dynamic. Massive inflows were recorded on the European market, with 4.2 billion euros for investment grade and 1.2 billion for high yield. This strong demand enabled companies to refinance at an attractive rate. 81 billion euros were issued on the investment grade market, twice the historical average for the month of February. The high yield market remained quieter, with 5.4 billion euros issued, mainly by banks.

The DNCA Invest SRI High Yield fund outperformed its index by 13 over the month. Investments in £ as well as CCC ratings and hybrids contributed to this performance.

The sectors that contribute most to performance are basic industries, real estate, retail, banking and healthcare. Those that contribute least are insurance, utilities, transport, consumer goods and technology.

At issuer level, the best performers were IHO, the parent company of Schaeffler and Continental (automotive), Graanul (basic industries) following a reassuring conference on their prospects, Aroundtown (real estate), Ineos (basic industries) and CPI Property (real estate). The worst performers were Ziggo (telecoms) after disappointing results, United Group (telecoms) following the announcement of an asset sale, the proceeds of which would be used to pay a dividend rather than reduce debt, Unicredit (banking), Avis (services) after lower-than-expected results and Danske Bank (banking).

During the month, we invested in the primary market through AT1 financial debts: Crédit Agricole (USD), Danske Bank and Unicredit. We also participated in Loxam's new issue (services). We also strengthened a number of investments: Perrigo (consumer goods), Neinor Homes (real estate), Asmodée (leisure) Irca (consumer goods), Purgym (leisure) and Telefonica hybrid (telecommunications). We increased our position in Ziggo after its earnings-related decline, and invested in ELO (retail) after encouraging results to benefit from an attractive valuation. On Verisure (services), after the good performance of subordinated debt, we switched to senior debt. We sold a number of positions that were becoming relatively expensive: the AT1 debt of Crédit Agricole, Intesa, Sabadell and Fnac (retail), the PIK of United Group (telecoms), the hybrid of Abertis (transport), TK elevator (capital goods) and Flora (consumer goods). We also cut our investment in OI European Group (capital goods) ahead of its results, and Ceconomy (retail), which had performed well following rumours of potential interest from a Chinese investor.

For the months ahead, we remain confident about the credit market. In the current climate of uncertainty, credit appears to be an attractive asset class, combining attractive yields and low volatility. Inflows should therefore continue in the face of a limited and opportunistic primary market for high yield. Earnings were broadly in line with expectations, but some sectors (chemicals, automotive, packaging) still lacked visibility. The slight improvement in macroeconomic data in Europe could provide further support for high yield performance. At the end of the month, the portfolio had a yield of 4.9% and a duration of 2.8. BB investments account for 57% of the portfolio.

Text completed on 07/03/2025.





Lecanu

Jean-Marc Frelet, CFA

Nolwenn Le Roux, CFA



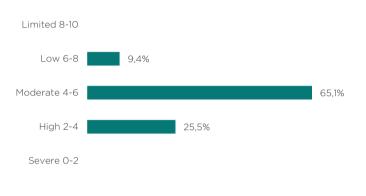
# Internal extra-financial analysis



0% 10% 20% 30% 40% 50% 60% 70% 80% 90% 100%

Average Responsibility Score: 4.6/10

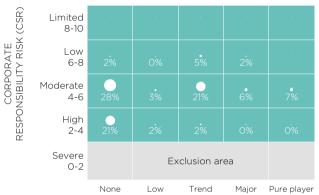
# Responsibility risk breakdown<sup>(1)</sup>



### Selectivity universe exclusion rate

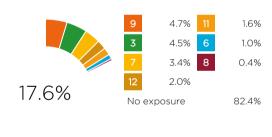


### Transition/CSR exposure<sup>(2)</sup>

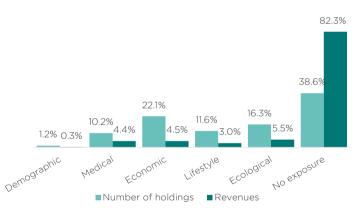


None Low Irend Major Pure player SUSTAINABLE TRANSITION EXPOSURE (% Revenue)

## SDG's exposure<sup>(3)</sup> (% of revenues)



# Sustainable transitions exposure<sup>(4)</sup>



### Analysis methodology

We develop proprietary models based on our expertise and conviction to add tangible value in the selection of portfolio securities. DNCA's ESG analysis model, Above & Beyond Analysis (ABA), respects this principle and offers a rating that we control the entire construction. Information from companies is the main input to our rating. The methodologies for calculating ESG indicators and our responsible investor and engagement policy are available on our website <u>by clicking here</u>.

<sup>(1)</sup> The rating out of 10 integrates 4 risks of responsibility: shareholder, environmental, social and societal. Whatever their sector of activity, 24 indicators are evaluated, such as social climate, accounting risks, suppliers, business ethics, energy policy, quality of management.

<sup>(2)</sup> The ABA Matrix combines the Responsibility Risk and the Sustainable Transition exposure of the portfolio. It allows us to It allows companies to be mapped using a risk/opportunity approach.

<sup>(3)</sup> 1 No poverty. 2 Zero hunger. 3 Good health and well-being. 4 Quality education. 5 Gender equality. 5 Clean water and sanitation.
 <sup>7</sup> Clean and affordable energy. 6 Decent work and economic growth. 9 Industry, innovation and infrastructure. 10 Reduced inequalities.
 <sup>10</sup> Sustainable cities and communities. 2 Sustainable consumption and production. 18 Tackling climate change. 4 Aquatic life. 16 Peace, justice and effective institutions. 17 Partnerships to achieve the goals.

<sup>(4)</sup> 5 transitions based on a long-term perspective of the financing of the economy allow the identification of activities with a positive contribution to sustainable development and to measure the exposure of companies in terms of turnover as well as exposure to the UN Sustainable Development Goals.

<sup>\*</sup>The coverage rate measures the proportion of issuers (equities and corporate bonds) taken into account in the calculation of the extra-financial indicators. This measure is calculated as a % of the net assets adjusted for cash, money market instruments, derivatives and any vehicle outside the scope of "listed equities and corporate bonds".

# DNCA INVEST SRI HIGH YIELD



INTERNATIONAL HIGH YIELD BONDS

# **Principal Adverse Impacts**

PAI	Unit	F	und	Ref.	Index
		Coverage	Value	Coverage	Value
PAI Corpo 1_1 - Tier 1 GHG emissions	T CO <sub>2</sub>	71%	3,362		
	31/12/2024	67%	3,485	0.49/	C10
	29/12/2023	56%	2,814	84%	619
PAI Corpo 1_2 - Tier 2 GHG emissions	T CO <sub>2</sub> 31/12/2024	71% 67%	1,831 1,871		
	29/12/2023	56%	1,204	84%	112
PAI Corpo 1_3 - Tier 3 GHG emissions	T CO <sub>2</sub>	72%	44,165		
	31/12/2024	69%	43,882		
	29/12/2023	56%	41,218	84%	3,254
PAI Corpo 1T - Total GHG emissions	T CO <sub>2</sub> 31/12/2024	72% 69%	49,211 49,017		
	29/12/2023	56%	42,872	84%	3,802
PAI Corpo 1T_SC12 - Total GHG emissions (Scope 1+2)	T CO <sub>2</sub>	72%	5,194		
	31/12/2024	69%	5,356		
PAI Corpo 2 - Carbon footprint	T CO <sub>2</sub> /EUR M invested	71%	432	93%	978
	31/12/2024 29/12/2023	67% 56%	437 405	93% 84%	940 537
PAI Corpo 3 - GHG intensity	T CO <sub>2</sub> /EUR M sales	72%	539	93%	877
A corpo 5° on o intensity	31/12/2024	68%	564	93%	868
	29/12/2023	72%	795	96%	959
PAI Corpo 4 - Share of investments in companies active		71%	0%	90%	0%
in the fossil fuel sector	71 /10 /07 71				
	31/12/2024 29/12/2023	62% 6%	0% 0%	87% 10%	0% 0%
PAI Corpo 5 1 - Share of non-renewable energy					
consumption		0%	0.0%	0%	0.0%
	31/12/2024	41%	59.7%	58%	65.0%
PAI Corpo 5_2 - Share of non-renewable energy		0.00/	0.0%	0%	0.00/
production		0%	0.0%	0%	0.0%
	31/12/2024	0%	0.0%	3%	49.9%
PAI Corpo 6 - Energy consumption intensity by sector	GWh/EUR M sales	65%	0.2	88%	0.7
with high climate impact					
DAL Corpo 7 Activition with a pagative impact on	31/12/2024	62%	0.4	87%	0.7
PAI Corpo 7 - Activities with a negative impact on biodiversity-sensitive areas		71%	0.0%	92%	0.1%
DIOUIVEISILY-SEIISILIVE dreas	31/12/2024	67%	0.0%	92%	0.1%
	29/12/2023	0%	0.0%	1%	0.0%
PAI Corpo 8 - Water discharges	T Water Emissions	0%	0	5%	0
	31/12/2024	0%	0	6%	0
	29/12/2023 T Hazardous Waste/EUR M	0%		2%	29,960
PAI Corpo 9 - Hazardous or radioactive waste ratio	,	64%	1.0	88%	1.9
	invested 31/12/2024	61%	0.8	87%	1.8
	29/12/2023	33%	0.7	48%	3.1
PAI Corpo 10 - Violations of UNGC and OECD principles		80%	0.0%	95%	0.0%
	31/12/2024	78%	0.0%	95%	0.0%
PAI Corpo 11 - Lack of UNGC and OECD compliance	29/12/2023	67%	0.0%	93%	0.0%
		68%	0.0%	90%	0.0%
processes and mechanisms	31/12/2024	63%	0.0%	88%	0.0%
	29/12/2023	66%	0.1%	93%	0.2%
PAI Corpo 12 - Unadjusted gender pay gap		56%	13.6%	68%	11.5%
	31/12/2024	47%	13.8%	69%	11.8%
DAL Corpo 17 Conder diversity in accorporate back	29/12/2023	21%	12.3%	33%	12.4%
PAI Corpo 13 - Gender diversity in governance bodies	31/12/2024	72% 69%	30.5% 31.2%	91%	34.1% 34.0%
	29/12/2023	67%	36.1%	93%	37.3%
PAI Corpo 14 - Exposure to controversial weapons		81%	0.0%	96%	0.0%
	31/12/2024	78%	0.0%	95%	0.0%
DAL Carpo ODT 1 Water was	29/12/2023	67%	0.0%	93%	0.0%
PAI Corpo OPT_1 - Water use	m <sup>3</sup> /EUR M sales 31/12/2024	0% 31%	0 572	0% 49%	0 427
	29/12/2023	0%	572	3%	427
PAI Corpo OPT 2 - Water recycling	· · · · ·	0%	0.0%	2%	0.8%
	31/12/2024	0%	0.0%	2%	0.8%
	29/12/2023	0%		2%	0.0%
				010/	0.0%
		71%	0.0%	91%	0.0%
PAI Corpo OPT_3 - Investments in companies with no policy for preventing accidents at work	31/12/2024	71% 63%	0.0%	88%	0.0%

Source : MSCI

It should be noted that DNCA Finance changed its non-financial data provider in October 2023 from monitoring negative externalities by the Scope Rating provider to monitoring performance indicators (PAI) by the MSCI provider.

This change of supplier and indicator typology prevents DNCA Finance from producing a 3-year ESG performance comparison. DNCA Finance Committed to produce this historical data from the data available in December 2023.

### Administrative information

Name: DNCA INVEST Sri High Yield ISIN code (Share N): LU2040190964 SFDR classification: Art.8 Inception date: 05/11/2019 Investment horizon: Minimum 3 years Currency: Euro Country of domicile: Luxembourg Legal form: SICAV Reference Index: Bloomberg Euro High Yield BB Rating Valuation frequency: Daily Management company: DNCA Finance

Portfolio Managers: Nolwenn LE ROUX, CFA Ismaël LECANU Jean-Marc FRELET, CFA

Minimum investment: None Subscription fees: - max Redemption fees: -Management fees: 0.80% Ongoing charges as of 31/12/2023: 0.98% Performance fees: 20% of the positive

performance net of any fees above the index: Bloomberg Euro High Yield BB Rating

Custodian: BNP Paribas - Luxembourg Branch Settlement: T+2

Cut off: 12:00 Luxembourg time

#### Legal information

This is an advertising communication. Please refer to the Fund's Prospectus and Key Information Document before making any final investment decision. This document is a promotional document for use by nonprofessional clients within the meaning of the MIFID II Directive. This document is a simplified presentation tool and does not constitute an offer to subscribe or investment advice. The information presented in this document is the property of DNCA Finance. It may not be distributed to third parties without the prior consent of DNCA Finance. The tax treatment depends on the situation of each, is the responsibility of the investor and remains at his expense. The Document d'Informations Clés and the Prospectus must be given to the investor, who must read them prior to any subscription. All the regulatory documents of the sub-fund are available free of charge on the website of the management company www.dnca-investments.com or on written request to dnca@dnca-investments.com or directly to the registered office of the company 19, Place Vendôme - 75001 Paris, Investments in the sub-fund entail risks, in particular the risk of loss of capital resulting in the loss of all or part of the amount initially invested. DNCA Finance may receive or pay a fee or retrocession in relation to the sub-fund(s) presented. DNCA Finance shall in no event be liable to any person for any direct, indirect or consequential loss or damage of any kind whatsoever resulting from any decision made on the basis of information contained in this document. This information is provided for information purposes only, in a simplified manner and may change over time or be modified at any time without notice. Past performance is not a reliable indicator of future performance.

The award of this label to an UCI does not mean that it meets your own sustainability objectives or that the label corresponds to the requirements of future national or European regulations. For more information on this subject, please visit : www.lelabelisr.fr and www.lelabelisr.fr/comment-investir/fonds-labellises

Sub-fund of DNCA INVEST Investment company with variable capital (SICAV) under Luxembourg law in the form of a Société Anonyme - domiciled at 60 Av. J.F. Kennedy - L-1855 Luxembourg. It is authorised by the Commission de Surveillance du Secteur Financier (CSSF) and subject to the provisions of Chapter 15 of the Law of 17 December 2010.

DNCA Finance is a limited partnership (Société en Commandite Simple) approved by the Autorité des Marchés Financiers (AMF) as a portfolio management company under number GP00-030 and governed by the AMF's General Regulations, its doctrine and the Monetary and Financial Code. DNCA Finance is also a Non-Independent Investment Advisor within the meaning of the MIFID II Directive. DNCA Finance - 19 Place Vendôme-75001 Paris - e-mail: dnca@dnca-investments.com - tel: +33 (0)1 58 62 55 00 - website: www.dnca-investments.com

Any complaint may be addressed, free of charge, either to your usual contact (within DNCA Finance or within a delegate of DNCA Finance), or directly to the Head of Compliance and Internal Control (RCCI) of DNCA Finance by writing to the company's head office (19 Place Vendôme, 75001 Paris, France). In the event of persistent disagreement, you may have access to mediation. The list of out-of-court dispute resolution bodies and their contact details according to your country and/or that of the service provider concerned can be freely consulted by following the link https://finance.ec.europa.eu/consumer-finance-and-payments/retail-financial-services/financial-dispute-resolution-network-fin-net/members-fin-net-country\_fr.

A summary of investors' rights is available in English at the following link: https://www.dnca-investments.com/en/regulatory-information

This product promotes environmental or social characteristics, but does not have as its objective a sustainable investment. It might invest partially in assets that have a sustainable objective, for instance qualified as sustainable according to the EU classification.

This product is subject to sustainability risks as defined in the Regulation 2019/2088 (article 2(22)) by environmental, social or governance event or condition that, if it occurs, could cause an actual or a potential material negative impact on the value of the investment.

If the portfolio investment process can incorporate ESG approach, the portfolio's investment objective is not primarily to mitigate this risk. The sustainability risk management policy is available on the website of the Management Company.

The reference benchmark as defined in the Regulation 2019/2088 (article 2(22)) does not intend to be consistent with the environmental or social characteristics promoted by the fund.

#### Glossary

Beta. Measures the average extent to which a fund moves relative to the broader market. The beta of a market is 1. A fund with a beta of more than 1 moves on average to a greater extent than the market. A fund with a beta of less than 1 moves on average to a lesser extent. If beta is a minus number, it is likely that the stock and the market move in opposite directions.

**Correlation coefficient**. The correlation coefficient is a measure of correlation. It is used to determine the relationship between two assets over a given period. A positive coefficient means that the two assets move in the same direction. Conversely, a negative coefficient means that the assets move in the opposite direction. The correlation or decorrelation can be more or less strong and varies between -1 and 1.

Sharpe Ratio. The Sharpe ratio measures the excess return over the risk-free money rate of an asset portfolio divided by the standard deviation of that return. It is therefore a measure of the marginal return per unit of risk. It is used to measure the performance of managers with different risk policies. Sharpe Ratio. A way of measuring the historical risk-adjusted return on an investment. It is the average previous return minus the risk-free return, divided by the standard deviation (a

measure of risk that looks at the diversion of actual returns from expected returns). Tracking error. Tracking Error is a measure of how closely an investment portfolio follows the index against which it is benchmarked. It is the difference in the return earned by a portfolio and the return earned by the benchmark against which the portfolio is constructed. For example, if a bond portfolio earns a return of 5.15% during a period when the portfolio's benchmark (say, for example, the Lehman Brothers Index) produces a return of 5.06%, the tracking error is .09%, or 9 basis points.





#### Additional notes

This material has been provided for information purposes only to investment service providers or other Professional Clients, Qualified or Institutional Investors and, when required by local regulation, only at their written request. This material must not be used with Retail Investors. It is the responsibility of each investment service provider to ensure that the offering or sale of fund shares or third party investment services to its clients complies with the relevant national law.

Please read the Prospectus and Key Information Document carefully before investing. If the fund is registered in your jurisdiction, these documents are also available free of charge and in the official language of the country of registration at the Natixis Investment Managers website (im.natixis.com/intl/intl-fund-documents).

To obtain a summary of investor rights in the official language of your jurisdiction, please consult the legal documentation section of the website (im.natixis.com/intl/intl-fund-documents).

- In the E.U.: Provided by Natixis Investment Managers International or one of its BRANCH offices listed below. Natixis Investment Managers International is a portfolio management company authorized by the Autorité des Marchés Financiers (French Financial Markets Authority AMF) under no. GP 90-009, and a simplified joint-stock company (société par actions simplifiée SAS) registered in the Paris Trade and Companies Register under no. 329 450 738, Registered office: 43 avenue Pierre Mendès France, 75013 Paris. Germany: Natixis Investment Managers International, Zweigniederlassung Deutschland (Registration number: HRB 129507). Registered office: Senckenberganlage 21, 60325 Frankfurt am Main. Italy: Natixis Investment Managers International Succursale Italiana (Registration number: MI-2637562). Registered office: Via Adalberto Catena, 4, 20121 Milan, Italy. Netherlands: Natixis Investment Managers International S.A., Sucursal en España (Registration number: NIF W0232616C), Registered office: Serrano n°90, 6th Floor, 28006 Madrid, Spain. Luxembourg: Natixis Investment Managers International, Luxembourg: Natixis Investment Managers International, Belgian BRANCH (Registration number: 8283713), Registered office: 2, rue Jean Monnet, L-2180 Luxembourg, Grand Duchy of Luxembourg. Belgium: Natixis Investment Managers International, Belgian BRANCH (Registration number: 1006.931.462), Gare Maritime, Rue Picard 7, Bte 100, 1000 Bruxelles, Belgium.
- In Switzerland: Provided for information purposes only by Natixis Investment Managers, Switzerland Sàrl (Registration number: CHE-114.271.882), Rue du Vieux Collège 10, 1204 Geneva, Switzerland or its representative office in Zurich, Schweizergasse 6, 8001 Zürich.
- In the British Isles: Provided by Natixis Investment Managers UK Limited which is authorised and regulated by the UK Financial Conduct Authority (FCA firm reference no. 190258) registered office: Natixis Investment Managers UK Limited, Level 4, Cannon Bridge House, 25 Dowgate Hill, London, EC4R 2YA. When permitted, the distribution of this material is intended to be made to persons as described as follows: in the United Kingdom: this material is intended to be communicated to and/or directed at investment professionals and professional investors only; in Ireland: this material is intended to be communicated to and/or directed at investment professionals and professional investors only; in Ireland: this material is intended to be communicated to and/or directed at professional investors only; in Guernsey: this material is intended to be communicated to and/or directed at only financial services providers which hold a license from the Guernsey Financial Services Commission; in Jersey: this material is intended to be communicated to and/or directed at professional investors only; in the Isle of Man: this material is intended to be communicated to and/or directed at only financial services providers which hold a license from the Isle of Man: this material is intended to be communicated to and/or directed at professional investors only; in the Isle of Man: this material is intended to and/or directed at only financial services providers which hold a license from the Isle of Man Financial Services Authority or insurers authorised under section 8 of the Insurance Act 2008.
- In the DIFC: Provided in and from the DIFC financial district by Natixis Investment Managers Middle East (DIFC BRANCH) which is regulated by the DFSA. Related financial products or services are only available to persons who have sufficient financial experience and understanding to participate in financial markets within the DIFC, and qualify as Professional Clients or Market Counterparties as defined by the DFSA. No other Person should act upon this material. Registered office: Unit L10-02, Level 10, ICD Brookfield Place, DIFC, PO Box 506752, Dubai, United Arab Emirates.
- In Taiwan: Provided by Natixis Investment Managers Securities Investment Consulting (Taipei) Co., Ltd., a Securities Investment Consulting Enterprise regulated by the Financial Supervisory Commission of the R.O.C. Registered address: 34F., No. 68, Sec. 5, Zhongxiao East Road, Xinyi Dist., Taipei City 11065, Taiwan (R.O.C.), license number 2020 FSC SICE No. 025, Tel. +886 2 8789 2788.
- In Singapore: Provided by Natixis Investment Managers Singapore Limited (NIM Singapore) having office at 5 Shenton Way, #22-05/06, UIC Building, Singapore 068808 (Company Registration No. 199801044D) to distributors and qualified investors for information purpose only. NIM Singapore is regulated by the Monetary Authority of Singapore under a Capital Markets Services Licence to conduct fund management activities and is an exempt financial adviser. Mirova Division (Business Name Registration No.: 53431077W) and Ostrum Division (Business Name Registration No.: 53463468X) are part of NIM Singapore and are not separate legal entities. This advertisement or publication has not been reviewed by the Monetary Authority of Singapore.
- In Hong Kong: Provided by Natixis Investment Managers Hong Kong Limited to professional investors for information purpose only.
- In Australia: Provided by Natixis Investment Managers Australia Pty Limited (ABN 60 088 786 289) (AFSL No. 246830) and is intended for the general information of financial advisers and wholesale clients only.
- In New Zealand: This document is intended for the general information of New Zealand wholesale investors only and does not constitute financial advice. This is not a regulated offer for the purposes of the Financial Markets Conduct Act 2013 (FMCA) and is only available to New Zealand investors who have certified that they meet the requirements in the FMCA for wholesale investors. Natixis Investment Managers Australia Pty Limited is not a registered financial service provider in New Zealand.
- In Korea: Provided by Natixis Investment Managers Korea Limited (Registered with Financial Services Commission for General Private Collective Investment Business) to distributors and qualified investors for information purpose only.
- In Colombia: Provided by Natixis Investment Managers International Oficina de Representación (Colombia) to professional clients for informational purposes only as permitted under Decree 2555 of 2010. Any products, services or investments referred to herein are rendered exclusively outside of Colombia. This material does not constitute a public offering in Colombia and is addressed to less than 100 specifically identified investors.
- In Latin America: Provided by Natixis Investment Managers International.
- In Chile: Esta oferta privada se inicia el día de la fecha de la presente comunicación. La presente oferta se acoge a la Norma de Carácter General N° 336 de la Superintendencia de Valores y Seguros de Chile. La presente oferta versa sobre valores no inscritos en el Registro de Valores o en el Registro de Valores Extranjeros que lleva la Superintendencia de Valores y Seguros, por lo que los valores sobre los cuales ésta versa, no están sujetos a su fiscalización. Que por tratarse de valores no inscritos, no existe la obligación por parte del emisor de entregar en Chile información pública respecto de estos valores. Estos valores no podrán ser objeto de oferta pública mientras no sean inscritos en el Registro de Valores correspondiente.
- In Mexico: Provided by Natixis IM Mexico, S. de R.L. de C.V., which is not a regulated financial entity, securities intermediary, or an investment manager in terms of the Mexican Securities Market Law (Ley del Mercado de Valores) and is not registered with the Comisión Nacional Bancaria y de Valores (CNBV) or any other Mexican authority. Any products, services or investments referred to herein that require authorization or license are rendered exclusively outside of Mexico. While shares of certain ETFs may be listed in the Sistema Internacional de Cotizaciones (SIC), such listing does not represent a public offering of securities in Mexico, and therefore the accuracy of this information has not been confirmed by the CNBV. Natixis Investment Managers is an entity organized under the laws of France and is not authorized by or registered with the CNBV or any other Mexican authority. Any reference contained herein to "Investment Managers" is made to Natixis Investment Managers and/or any of its investment management subsidiaries, which are also not authorized by or registered with the CNBV or registered with the CNBV or any other subsidiaries, which are also not authorized by or registered with the CNBV or any other Mexican authority.
- In Uruguay: Provided by Natixis IM Uruguay S.A. Office: San Lucar 1491, Montevideo, Uruguay, CP 11500. The sale or offer of any units of a fund qualifies as a private placement pursuant to section 2 of Uruguayan law 18,627.
- In Brazil: Provided to a specific identified investment professional for information purposes only by Natixis Investment Managers International. This
  communication cannot be distributed other than to the identified addressee. Further, this communication should not be construed as a public offer of any
  securities or any related financial instruments. Natixis Investment Managers International is a portfolio management company authorized by the Autorité
  des Marchés Financiers (French Financial Markets Authority AMF) under no. GP 90-009, and a simplified joint-stock company (société par actions
  simplifiée SAS) registered in the Paris Trade and Companies Register under no. 329 450 738. Registered office: 43 avenue Pierre Mendès France, 75013
  Paris.



The above referenced entities are business development units of Natixis Investment Managers, the holding company of a diverse line-up of specialised investment management and distribution entities worldwide. The investment management subsidiaries of Natixis Investment Managers conduct any regulated activities only in and from the jurisdictions in which they are licensed or authorised. Their services and the products they manage are not available to all investors in all jurisdictions.

Although Natixis Investment Managers believes the information provided in this material to be reliable, including that from third party sources, it does not guarantee the accuracy, adequacy, or completeness of such information. May not be redistributed, published, or reproduced, in whole or in part.

In the United States: Provided by Natixis Distribution, LLC 888 Boylston St. Boston, MA 02199. For U.S. financial advisors who do business with investors
who are not U.S. Persons (as that term is used in Regulation S under the Securities Act of 1933) or persons otherwise present in the U.S. It may not be
redistributed to U.S. Persons or persons present in the U.S. Natixis Investment Managers includes all of the investment management and distribution
entities affiliated with Natixis Distribution, LLC and Natixis Investment Managers S.A.

Investors should consider the investment objectives, risks and expenses of any investment carefully before investing. The analyses, opinions, and certain of the investment themes and processes referenced herein represent the views of the portfolio manager(s) as of the date indicated. These, as well as the portfolio holdings and characteristics shown, are subject to change. There can be no assurance that developments will transpire as may be forecasted in this material. The analyses and opinions expressed by external third parties are independent and does not necessarily reflect those of Natixis Investment Managers. Although Natixis Investment Managers believes the information provided in this material to be reliable, including that from third party sources, it does not guarantee the accuracy, adequacy, or completeness of such information. May not be redistributed, published, or reproduced, in whole or in part. Amounts shown are expressed in USD unless otherwise indicated. Natixis Investment Managers may decide to terminate its marketing arrangements for this fund in accordance with the relevant legislation.