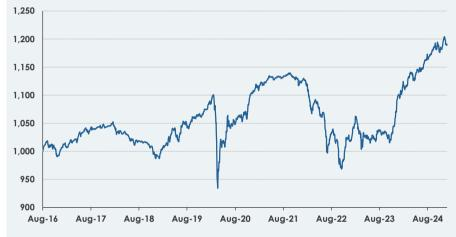
AZ BOND HYBRIDS LU2056384402 SHARE CLASS: A-AZ FUND (DIS)

Unless otherwise stated, all data as of the end of December 2024

FUND OVERVIEW

The Fund aims to achieve income yield and capital appreciation by investing mainly in Fund corporate hybrids and perpetual financial instruments issued by companies without any Fund geographic restriction. The Fund seeks to maintain an overall ESG portfolio rating of at Fund least BBB, according to MSCI ESG criteria adopting an investment approach which Share prioritizes crossover and investment-grade issues. Derivatives, ETF and other UCIs may be Fund used for tactical asset allocation and hedging purposes. The Fund's base currency is Share EUR. The currency exposure is normally hedged.

GROWTH OF HYPOTHETICAL 1.000



Performances are displayed in the reference currency of the unit class, and is calculated on the basis of the Net Asset Value (NAV). The NAV is net of all fees, excluding only the commissions and costs incurred on the issue and redemption of units, or any taxes that may be levied. Past performance is not an indicator of current or future results.

HISTORICAL PERFORMANCE

2019	2020	2021	2022	2023	YTD
8.49%	3.19%	1.66%	-9.48%	7.80%	8.21%

The figures shown relate to past performance. Past performance is not a reliable indicator of current or future results and should not be the sole factor of consideration when selecting a product or strategy.

ROLLING PERIOD PERFORMANCE

1M	3M	6M	1Y	3Y	5Y
-0.33%	0.27%	3.83%	8.21%	5.60%	10.77%

Share Class performance is calculated on the Net Asset Value (NAV) basis, with income reinvested, net of fees.

KEY RISKS

Credit Risk: Risks associated with issuers of debt securities, even those with a very high rating, may not be able to make payments to investors, or the fear associated with this risk may result in a decrease in the value of their debt securities.

Emerging Market Risk: Risks associated with investing in emerging markets. Due to their political instability, the volatility of the exchange rate of their currencies, and the limited number of investment opportunities, the risk of these markets is greater than in countries considered as developed.

ESG Strategy Risk: Risks associated with investment policies that take an ESG approach. The use of ESG criteria can affect the performance of a Sub-fund, which may, therefore, differ from that of other Sub-funds with similar investment policies but which do not take ESG criteria into account.

For full disclosures on all key risks, please refer to the Key Investor Information Document (KID).



KEY FACTS

KET FACIS	
Fund Category	Fixed Income
Fund Sub-Category	Thematic
Fund Launch Date	2014
Share Class Launch Date	2014
Fund Base Currency	EUR
Share Class Currency	EUR
Management Style	Active
Domicile	Luxembourg
Fund Type	UCITS
ISIN	LU2056384402
Investor Type	Retail
NAV Frequency	Daily
AUM	EUR 1463 mln

PORTFOLIO MANAGERS & ADVISORS

Nicolo' Bocchin (Dubai)

TOP 10

M&G PLC 13-19/12/2063 FRN	1.40%
VODAFONE GROUP 21-04/06/2081 FRN	1.30%
INTESA SANPAOLO 4.95% 21-01/06/2042	1.20%
TELEFONICA EUROP 21-31/12/2061 FRN	1.20%
TELEFONICA EUROP 23-03/05/2171 FRN	1.10%
PORR 24-06/02/2173 FRN	1.10%
ACHMEA BV 24-02/11/2044 FRN	1.10%
AGEASFINLUX 02-31/12/2049 CV FRN	1.10%
EESTI ENERGIA AS 24-15/10/2172 FRN	1.10%
HYDRO-QUEBEC 86-31/12/2061 FRN	1.10%

ESG OVERVIEW

Overall ESG Rating

000	Š

	FEES AND CHARGES	
	Max Entry Fees	2.00%
	Management Fees	1.20%
	Max Exit Fees	0%
ſ	Fulcrum fee model	Yes

TOP FIVE COUNTRIES France 16.30% UK 14.30% Italy 8.90% US 8.20% Austria 7.30%

IOP FIVE SECTORSInsurance27.70%Banks22.70%Electric16.20%Telecommunications8.10%Oil&Gas5.30%

FIXED INCOME METRICS

Average Credit Rating	BBB-
Portfolio Yield To Maturity (EUR)	5.03%
Portfolio Duration	6.26

SYNTHETIC RISK & REWARD INDICATOR

Synthetic risk and reward indicator based on the volatility of the share class of the previous 5 years.

1	2	3	4	5	6	7				
For more details, please refer to the Key Investor Information										
Documer	Document (KID).									

AZ BOND HYBRIDS

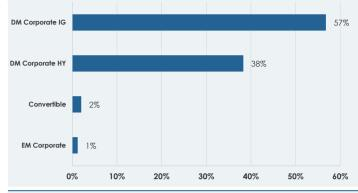


LU2056384402

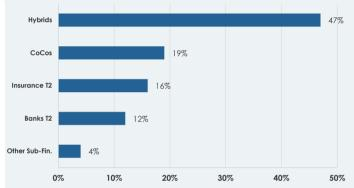
SHARE CLASS: A-AZ FUND (DIS)

Unless otherwise stated, all data as of the end of December 2024

Fixed Income Breakdown - Bond Strategy



Fixed Income Breakdown - Subordination Split



Fixed Income Breakdown - Maturity 35% 29% 30% 25% 25% 18% 20% 15% 10% 10% 4% 3% 5% 3% 2%

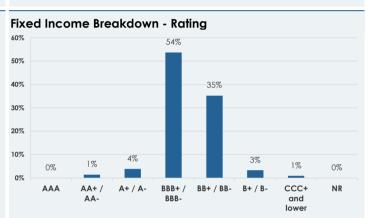
5-7Y

7-10Y

10-15Y

20+Y

15-20Y



AVAILABLE SHARE CLASSES

ISIN	Class	Curr	Share	Max Entry Fees	Ongoing Charges	Max Exit Fees	Min Inv	Launch Date	Inv Type	Hedged
LU2056384311	ACC	EUR	A-AZ FUND (ACC)	2.00%	2.78%	0%	1,500	26/02/2015	Retail	No
LU2056384402	DIS	EUR	A-AZ FUND (DIS)	2.00%	2.79%	0%	1,500	04/08/2016	Retail	No
LU2056384667	ACC	EUR	B-AZ FUND (ACC)	0%	2.79%	2.50%	1,500	10/02/2020	Retail	No
LU2056384741	DIS	EUR	B-AZ FUND (DIS)	0%	2.80%	2.50%	1,500	14/02/2020	Retail	No
LU2056384824	ACC	USD	A-AZ FUND USD	2.00%	2.15%	0%	1,500	17/12/2020	Retail	
LU2058551222	ACC	EUR	A-INSTITUTIONAL EURO	2.00%	1.53%	0%	250,000	14/11/2014	Institutional	No
LU2058551495	DIS	EUR	A-INSTITUTIONAL EURO	2.00%	1.54%	0%	250,000	13/10/2023	Institutional	No
LU2058551578	ACC	USD	A-INSTITUTIONAL USD	2.00%	1.55%	0%	250,000	02/10/2017	Institutional	
LU2058551651	DIS	USD	A-INSTITUTIONAL USD	2.00%	1.58%	0%	250,000	12/04/2023	Institutional	
LU2582523572	ACC	USD	P USD-Hedged (ACC)	2.00%	0.69%	0%	250,000	03/05/2023	Institutional	

0%

0-1Y

1-3Y

3-5Y

Disclosure

This fund promotes environmental and/or social characteristics within the meaning of Article 8(1) of the SFDR Regulation, and is required to maintain an overall ESG rating of at least BBB at portfolio level. The ESG rating is based on MSCI ESG Research data and methodology. Legend: 4 green leaves = AAA; 3 green leaves = AA; 2 green leaves = A; 1 green leave = BBB; 1 grey leave = BB, B, CCC or rating not available.

The value of investment interests can fall as well as rise. Any capital invested may be at risk and you may not get back some or all of your original capital. The value of investments and any income is not guaranteed and can go down as well as up and may be affected by exchange rate fluctuations. This means that an investor may not get back the amount invested.

The term "Cash Offset" represents a technical entry used to balance the exposure generated by the derivative instruments in the portfolio and bring the total portfolio back to 100%.

Notices
This is a marketing document intended for informational and/or marketing purposes only, and is only intended for persons residing in jurisdictions where the relevant funds are authorised for distribution or where no such authorisation is required. This document is confidential and is only intended for use by the person(s) to whom it was delivered. This document may not be repraduced (in whole or in part) nor may it be delivered, provided, sent, or in any other way made accessible to any other person without the prior written approval of Azimut Investments S.A. Unless otherwise stated, this document releases the opinion of Azimut Investments S.A. as of the date of issue. This document, and particular trading strategy in any jurisdiction where such on offer or oticitation would not be authorised, or to any person to whom it was delivered. This document may not be repraduced (in whole or in part) nor may it be delivered, provided, sent, or in any other way made accessible to any other y person to whom it would be unlowful to make such an offer or invitation. Azimut Investments A.A. assumes no responsibility for the correctness of the data, information and opinions contained in this document may come from third-party sources, either in whole or in part, and Azimut Investments S.A. shall consequently bear no liability for any inaccuracies in the content of such information. Therefore, while Azimut Investments S.A. has taken every reasonable measure to ensure that this information meets the requirements of reliability, correctness, any capital invested may be at isk, and you may not get back some or all of your original capital. In addition, any performance of any timed ato in this document may be bytect to change in the full thrus. Thenge are interested or your original capital. In addition, any performance data included in this document due you investment in any take and/or corrections applied. This document may need to part performance of investments. Ashas the regurements of reliability, correctness, accr