This is a marketing communication. Please refer to the prospectus of the Fund and to the KIID before making any final investment decisions.

Allianz Strategic Bond - WT9 (H2-EUR) - EUR

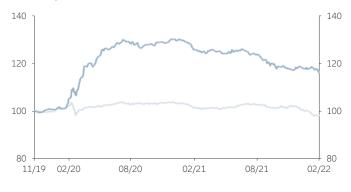
Broad-based global bond fund

Investment Objective

The objective of the Fund is to generate long term capital growth by investing directly in debt securities globally, issued by corporate, government, supranational institutions and local regional agencies or by gaining exposure indirectly through the use of derivatives. The exposure to high yield bonds and Chinese bonds is limited to 50% resp. 30% of the fund assets.

Performance

Since Inception ¹



Fund (base value = 100) Benchmark (base value = 100)

Performance History (%)¹

	YTD	1M	3M	6M	1Y	S. Inc.	S. Inc. p.a.	2019	2020	2021
Fund	-2.38	-1.52	-1.53	-6.34	-7.67	15.99	6.74	0.65	29.28	-8.69
Benchmark	-3.02	-1.38	-3.55	-4.20	-3.03	-1.61	-0.71	-0.45	4.24	-2.23

Past performance does not predict future returns.

Key Information

ISIN / German security no.	LU2073791589 / A2P UDV
Bloomberg Ticker / Reuters Ticker	ALSBWHE LX
Benchmark	BLOOMBERG BARCLAYS Global Aggregate Total Return (hedged into EUR)
EU SFDR Category ²	Article 6
Management company	Allianz Global Investors GmbH
Investment manager	Allianz Global Investors GmbH, UK branch
Custodian bank	State Street Bank International GmbH - Luxembourg branch
Launch date	11/20/2019
Net assets	985.10 mn. EUR
Share class volume	185.09 mn. EUR
Financial year end	9/30/
Min. investment (prospectus)	10,000,000 EUR
Registered for sale in	AT, CH, CL, CZ, DE, FR, GB, LU, NL, SE, SG, SK

Annual Performance (%)¹

	Fund	Benchmark
11/20/2019 - 02/29/2020	4.98	2.25
02/29/2020 - 02/28/2021	19.67	-0.77
02/28/2021 - 02/28/2022	-7.67	-3.03



Fund Manager

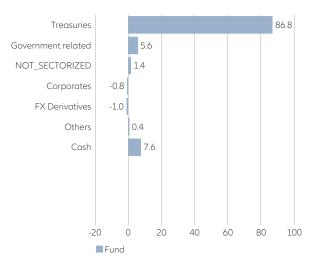
(since 11/04/2019)

Mike Riddell

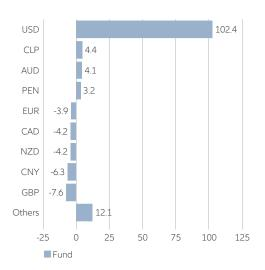


Portfolio Structure ³

Sector Breakdown (%) (weighted by market value)



Currency Breakdown (%) (incl. FX derivatives)



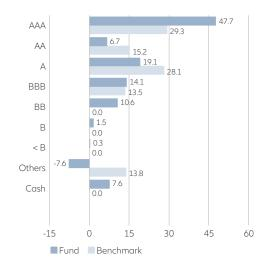
Fee Structure

All-in fee in % p.a. ⁵	currently 0.42 (max. 0.90)		
TER (%) ⁶	0.43		

Top 10 Holdings (%)

REPUBLIC OF SOUTH AFRICA 2030 FIX 8.000% 31.01.2030	3.06
BUNDESREPUB. DEUTSCHLAND FIX 0.000% 15.05.2035	2.66
MEX BONOS DESARR FIX RT M FIX 7.750% 29.05.2031	2.65
TITULOS DE TESORERIA B FIX 7.250% 26.10.2050	2.54
CANADIAN GOVERNMENT FIX 0.250% 01.03.2026	2.53
NOTA DO TESOURO NACIONAL NTNF FIX 10.000% 01.01.2025	2.49
TSY INFL IX N/B I/L FIX 0.375% 15.07.2025	2.43
FRANCE (GOVT OF) OATE I/L FIX 0.100% 01.03.2026	2.34
TSY INFL IX N/B I/L FIX 0.125% 15.07.2024	2.28
FRANCE (GOVT OF) OATE I/L FIX 0.250% 25.07.2024	2.25
Total	25.23

Rating Breakdown (%) (weighted by market value) ⁴



Key Figures

Effective Duration (%)	7.92
Average nominal return (%)	3.27
Yield to worst (%) ⁷	2.51
Average rating	AA

Opportunities

- + Interest income on bonds, capital gains opportunities on declining interest rates
- + Particular stability of bonds with high credit quality
- + Enhanced return potential through addition of emerging markets assets and high-yield bonds
- + Broad diversification across numerous securities
- + Possible extra returns through single security analysis and active management.
- + Potential currency gains with share classes not hedged against investor currency

Risks

- The volatility of fund unit prices may be increased. Interest rates vary, bonds suffer price declines on rising interest rates
- Limited yield potential of bonds with high credit quality
- Increased risk of price fluctuations and losses of emerging markets assets, and high-yield bonds
- Limited participation in the yield potential of single securities
- Success of single security analysis and active management not guaranteed.
- Currency losses possible in share classes not hedged against investor currency

FOR FUND DISTRIBUTORS AND PROFESSIONAL INVESTORS ONLY

- 1) Calculated at the net asset value, excl. front-end load, distributions reinvested. Calculation according to method as defined by BVI, the German Fund Companies Association. Any front-end loads reduce the capital employed and the performance.
- 2) SFDR: EU Sustainable Finance Disclosure Regulation. Information accurate at time of publishing.
- This is for guidance only and not indicative of future allocation.
- 4) Breakdown based on best available rating for each security. Data published by index provider are based on average ratings and may be different.
- 5) The all-in fee includes the expenses previously called management, administration and distribution fees. Any payment of a trail fee by the management company to a distribution partner will be effected from the all-in fee.
- 6) TER generally: Total cost (except transaction costs) charged to the fund during the last financial year. TER for funds-of-funds: The costs incurred by the fund itself (except transaction costs). Since the fund held other investment units ("target funds") in the reporting period, further costs, charges and fees may have been incurred at the level of the target fund.
- 7) Represents the lowest potential yield that an investor could theoretically receive on the bond up to maturity if bought at the current price (excluding the default case of the issuer). The yield to worst is determined by making worst-case scenario assumptions, calculating the returns that would be received if worst-case scenario provisions, including prepayment, call or sinking fund, are used by the issuer (excluding the default case). It is assumed that the bonds are held until maturity and interest income is reinvested on the same conditions. Calculation is before currency hedging. The yield to worst is a portfolio characteristic; in particular, it does not reflect the actual fund income. The expenses charged to the fund are not taken into account. As a result, the yield to worst is not suitable as an indicator of the future performance of a bond fund. Forecasts are not a reliable indicator of future results.

Disclaimer

Investing involves risk. The value of an investment and the income from it may fall as well as rise and investors might not get back the full amount invested. Investing ir fixed income instruments may expose investors to various risks, including but not limited to creditworthiness, interest rate, liquidity and restricted flexibility risks. Changes to the economic environment and market conditions may affect these risks, resulting in an adverse effect to the value of the investment. During periods of rising nominal interest rates, the values of fixed income instruments (including positions with respect to short-term fixed income instruments) are generally expected to decline. Conversely, during periods of declining interest rates, the values of these instruments are generally expected to rise. Liquidity risk may possibly delay or prevent accoun withdrawals or redemptions. Allianz Strategic Bond is a sub-fund of Allianz Global Investors Fund SICAV, an open-ended investment company with variable share capital organised under the laws of Luxembourg. The value of the units/shares which belong to the Unit/Share Classes of the Sub-Fund that are not denominated in the base currency may be subject to an increased volatility. The volatility of other Unit/Share Classes may be different and possibly higher. Past performance does not predict future returns. If the currency in which the past performance is displayed differs from the currency of the country in which the investor resides, then the investor should be aware that due to the exchange rate fluctuations the performance shown may be higher or lower if converted into the investor's local currency. This is for information only and not to be construed as a solicitation or an invitation to make an offer, to conclude a contract, or to buy or sell any securities. The products or securities described herein may not be available for sale in all jurisdictions or to certain categories of investors. This is for distribution only as permitted by applicable law and in particular not available to residents and/or nationals of the USA. The investment opportunities described herein do not take into account the specific investment

objectives, financial situation, knowledge, experience or specific needs of any particular person and are not guaranteed. The Management Company may decide to terminate the arrangements made for the marketing of its collective investment undertakings in accordance with applicable de-notification regulation. The views and opinions expressed herein, which are subject to change without notice, are those of the issuer companies at the time of publication. The data used is derived from various sources, and assumed to be correct and reliable at the time of publication. The concluded, shall prevail. For a free copy of the sales prospectus, incorporation documents, daily fund prices, key investor information, latest annual and semi-annual financial reports, contact the management company Allianz Global Investors GmbH in the fund's country of domicile, Luxembourg, or the issuer at the address indicated below or regulatory.allianzgi.com. Austrian investors may also contact the Austrian information agent Allianz Investment bank AG, Hietzinger Kai 101-105, A-1130 Vienna. Please read these documents, which are solely binding, carefully before investing. This is a marketing communication issued by Allianz Global Investors GmbH, www.allianzgi.com, an investment company with limited liability, incorporated in Germany, with its registered office at Bockenheimer Landstrasse 42-44, 60323 Frankfurt/M, registered with the local court Frankfurt/M under HRB 9340, authorised by Bundesanstalt für Finanzdienstleistungsaufsicht (www.bafin.de). Allianz Global Investors GmbH, Luxembourg, Sweden, Belgium and the Netherlands. Contact details and information on the local regulation are available here (www.allianzgi.com/Info). The Summary of Investor Rights is available in English, French, German, Italian and Spanish at https://regulatory.allianzgi.com/en/investors-rights. The duplication, or transmission of the contents, irrespective of the form, is not permitted; except for the case of explicit permission by Allianz Global Investors GmbH.