This is a marketing communication. Please refer to the prospectus of the Fund and to the Key Information Document before making any final investment decisions.

Allianz Strategic Bond - W6 -USD

Broad-based global bond fund

Investment Objective

The objective of the Fund is to generate long term capital growth by investing directly in debt securities globally, issued by corporate, government, supranational institutions and local regional agencies or by gaining exposure indirectly through the use of derivatives. The exposure to high yield bonds and Chinese bonds is limited to 50% resp. 30% of the fund assets.

Performance

Since Inception ¹



Annual Performance (%) ¹

	Fund	Benchmark
07/14/2020 - 02/28/2021	-0.28	-0.82
02/28/2021 - 02/28/2022	-6.88	-2.19
02/28/2022 - 02/28/2023	-15.56	-7.97
02/28/2023 - 02/29/2024	-5.31	5.49

Performance History (%) ¹

	YTD	1M	3M	6M	1Y	3Y	3Y p.a.	S. Inc.	S. Inc. p.a.	2020	2021 2	2022	2023
Fund	-4.41	-2.58	-1.18	-1.19	-5.31	-25.55	-9.37	-25.76	-7.88	3.19	-7.90 -1	15.18	-3.65
Benchmark	-0.88	-0.69	2.29	3.24	5.49	-5.05	-1.71	-5.83	-1.64	1.29	-1.39 -1	11.22	7.15

Past performance does not predict future returns.

Key Information

ISIN / German security no.	LU2201842858 / A2P 8CZ
Bloomberg Ticker / Reuters Ticker	AASBWUILX
Benchmark	BLOOMBERG Global Aggregate Total Return (hedged into USD)
EU SFDR Category ²	Article 6
Management company	Allianz Global Investors GmbH, Luxembourg
Investment manager	Allianz Global Investors UK Ltd
Custodian bank	State Street Bank International GmbH - Luxembourg branch
Launch date	07/14/2020
Net assets	320.08 mn. EUR
Share class volume	28.80 mn. USD
Financial year end	9/30/
Distribution payout on 12/15/2023	1.307 USD
Distribution frequency	annually
Min. investment (prospectus)	10,000,000 USD
Registered for sale in	AT, CH, CZ, DE, FR, GB, LU, NL, SE, SG, SK
Number of Holdings	80

Risk/ Return Ratios

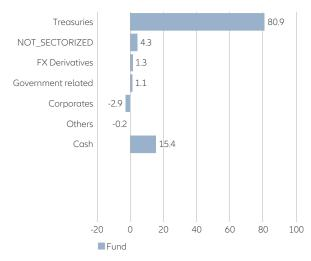
	3 Years
Alpha (%)	-7.66
Beta	1.11
Coefficient of correlation	0.79
Information ratio	-1.62
Sharpe ratio ³	-1.56
Treynor ratio	-10.87
Tracking error (%)	4.73
Volatility (%) ⁴	7.73



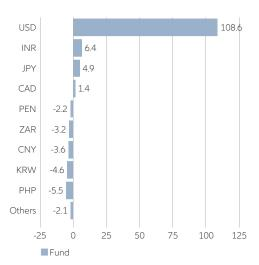


Portfolio Structure ⁵

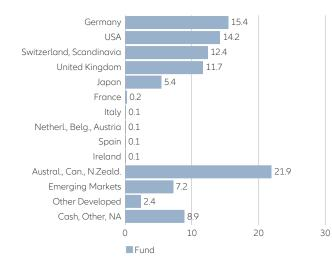
Sector Breakdown (%) (weighted by market value)



Currency Breakdown (%) (incl. FX derivatives)



Country/Location Breakdown (%) (weighted by market value)



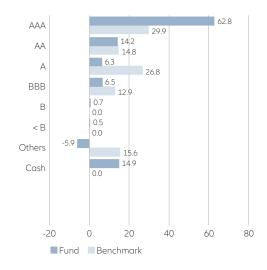
Fee Structure

All-in fee in % p.a. ⁷	currently 0.42 (max. 0.90)
TER (%) ⁸	0.44
Additional performance fee (%)	0.00

Top 10 Holdings (%)

UNITED KINGDOM GILT FIX 4.375% 31.07.2054	3.97
AUSTRALIAN GOVERNMENT 165 FIX 1.750% 21.11.2032	3.53
AUSTRALIAN GOVERNMENT 158 FIX 1.250% 21.05.2032	3.16
SWEDISH GOVERNMENT 1065 FIX 1.750% 11.11.2033	2.61
MEX BONOS DESARR FIX RT M FIX 7.750% 29.05.2031	2.28
BUNDESREPUB. DEUTSCHLAND FIX 2.300% 15.02.2033	2.22
BUNDESREPUB. DEUTSCHLAND FIX 0.000% 15.05.2035	2.17
ALLIANZ GLB AGG BD-WTH4UA	2.16
ALLIANZ GLO AGGREGATE-W HEUR	2.12
US TREASURY N/B FIX 1.125% 15.05.2040	2.02
Total	26.24

Rating Breakdown (%) (weighted by market value) ⁶



Key Figures

Yield to worst (%) ⁹	2.06
Yield to Maturity (%) ¹⁰	2.06
Effective Duration (%)	9.89
Average rating	AAA
Average nominal return (%)	2.74

Opportunities

- + Interest income on bonds, capital gains opportunities on declining interest rates
- Particular stability of bonds with high credit quality
- Enhanced return potential through addition of emerging markets assets and high-yield bonds
- + Broad diversification across numerous securities
- Possible extra returns through single security analysis and active + management.
- Potential currency gains with share classes not hedged against investor currency
- **Risks**
- The volatility of fund unit prices may be increased. Interest rates vary, bonds suffer price declines on rising interest rates
- Limited yield potential of bonds with high credit quality
- Increased risk of price fluctuations and losses of emerging markets assets, and high-yield bonds
- Limited participation in the yield potential of single securities
- Success of single security analysis and active management not guaranteed.
- Currency losses possible in share classes not hedged against investor currency

FOR FUND DISTRIBUTORS AND PROFESSIONAL INVESTORS ONLY

- Calculated at the net asset value, excl. front-end load, distributions reinvested. Calculation according to method as defined by BVI, the German Fund Companies Association. Any front-end loads reduce the capital employed and the performance.
- SFDR: EU Sustainable Finance Disclosure Regulation. Information accurate at time of publishing.
- The Sharpe ratio states the relationship between the return generated by the fund and the investment risk. The fund's excess return versus the risk-free market rate is compared to volatility. Negative values are not meaningful.
- Volatility measures the fluctuation range of the fund's performance over a specified period of time. (4)
- This is for guidance only and not indicative of future allocation.
- Breakdown based on best available rating for each security. Data published by index provider may differ due to different calculation methodologies
- The all-in fee includes the expenses previously called management, administration and distribution fees. Any payment of a trail fee by the management company to a distribution partner will be effected from the all-in fee.
- TER generally: Total cost (except transaction costs) charged to the fund during the last financial year. TER for funds-of-funds: The costs incurred by the fund itself (except transaction costs). Since the fund held other investment units ("target funds") in the reporting period, further costs, charges and fees may have been incurred at the level of the target fund.
- Represents the lowest potential yield that an investor could theoretically receive on the bond up to maturity if bought at the current price (excluding the default case of the issuer). The yield to worst is determined by making worst-case scenario assumptions, calculating the returns that would be received if worst-case scenario provisions, including prepayment, call or sinking fund, are used by the issuer (excluding the default case). It is assumed that the bonds are held until maturity and interest income is reinvested on the same conditions. Calculation is before currency hedging. The yield to worst is a portfolio characteristic; in particular, it does not reflect the actual fund income. The expenses charged to the fund are not taken into account. As a result, the yield to worst is not suitable as an indicator of the future performance of a bond fund. For each of a termine that the price to the future results. 9)
- 10) The yield to maturity of a bond indicates what capital growth p.a. is theoretically possible up to maturity, if bought at the current price. In addition to coupon income, any price gains/losses up to repayment of the bond are taken into account. The yield to maturity of a fund is the weighted average of the yield to maturity of all the bonds the are held. It is assumed that the bonds are held until maturity and interest income is reinvested on the same conditions. The yield to maturity is a portfolio characteristic; in particular, it does not reflect the actual fund income. The expenses charged to the fund are not taken into account. As a result, the yield to maturity is not suitable as an influence of the actual fund income. indicator of the future performance of a bond fund.

Disclaimer

Investing involves risk. The value of an investment and the income from it may fall as well as rise and investors might not get back the full amount invested. Investing in fixed income instruments may expose investors to various risks, including but not limited to creditworthiness, interest rate, liquidity and restricted flexibility risks. Changes to the economic environment and market conditions may affect these risks, resulting in an adverse effect to the value of the investment. During periods of rising nominal interest rates, the values of fixed income instruments (including positions with respect to short-term fixed income instruments) are generally expected to decline. Conversely, during periods of declining interest rates, the values of these instruments are generally expected to rise. Liquidity risk may possibly delay or prevent account withdrawals or redemptions. Allianz Strategic Bond is a sub-fund of Allianz Global Investors Fund SICAV, an open-ended investment company with variable share capital organised under the laws of Luxembourg. The value of the unit/shares which belong to the Unit/Share Classes of the Sub-Fund that are denominated in the base currency may be subject to an increased valatility. The volatility of other Unit/Share Classes may be different and possibly higher. Past performance does not predict future returns. If the currency in which the investor sides, then the investor should be aware that due to the exchange rate fluctuations the performance is displayed differs from the currency of the country in which the investor's local currency. This is for information only and not to be construed as a solicitation or an invitation to make an offer, to conclude a contract, or to buy or sell any securites. The products or securities described herein may not be available for sale in all jurisdictions or to certain categories of investors. This is for distribution only as permitted by applicable law and in particular not available to residents and/or nationals of the USA. The investment appo Investing involves risk. The value of an investment and the income from it may fall as opportunities described herein do not take into account the specific investment

objectives, financial situation, knowledge, experience or specific needs of any objectives, financial situation, knowledge, experience or specific needs of any particular person and are not guaranteed. The Management Company may decide to terminate the arrangements made for the marketing of its collective investment undertakings in accordance with applicable de-notification regulation. The views and opinions expressed herein, which are subject to change without notice, are those of the issuer companies at the time of publication. The data used is derived from various sources, and assumed to be correct and reliable at the time of publication. The conditions of any underlying offer or contract that may have been, or will be, made or concluded, shall prevail. For a free copy of the sales prospectus, incorporation documents, daily fund prices, key investor information, latest annual and semi-annual financial reports, contact the management company Allianz Global Investors GmbH in the fund's country of domicile, Luxembourg, or the issuer at the address indicated below or regulatory.allianzai.com. Austrian investors may also contact the facility and the fund's country of domicile, Luxembourg, or the issuer at the address indicated below or regulatory.allianzgi.com. Austrian investors may also contact the facility and information agent Erste Bank der österreichischen Sparkassen AG, Am Belvedere 1, AT-1100 Wien. Please read these documents, which are solely binding, carefully before investing. This is a marketing communication issued by Allianz Global Investors GmbH, www.allianzgi.com, an investment company with limited liability, incorporated in Germany, with its registered office at Bockenheimer Landstrasse 42-44, 60323 Frankfurt/M, registered with the local court Frankfurt/M under HRB 9340, authorised by Bundesanstalt für Finanzdienstleistungsaufsicht (www.bafin.de). Allianz Global Investors GmbH has established branches in France, Italy, Spain, Luxembourg, Sweden, Belgium and the Netherlands. Contact details and information on the local regulation are available in English, French, German, Italian and Spanish at https://regulatory.allianzgi.com/en/investors-rights. The duplication, publication, or transmission of the contents, irrespective of the form, is not permitted; except for the case of explicit permission by Allianz Global Investors GmbH.