

UBAM - Positive Impact Global Equity

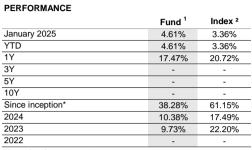
Monthly Institutional Factsheet | 31.01.2025

Marketing Communication for Professional Investors in Switzerland or Professional Investors as defined by the relevant laws, Fund classification under the Sustainable Financial Disclosure Regulation (SFDR): Article 9

Performance & key metrics

ISIN: LU2351129494 (IEC - Share USD)

NAV: 138.28 USD



^{*}Inception date : 27.09.2022

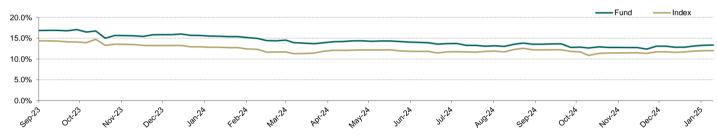
The fund is actively managed. Past performance is not a guide to current or future results. See the disclaimer at the end of this document.



* rebased at 100

Index ²

1 YEAR-ROLLING VOLATILITY



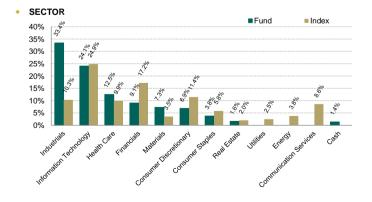
KEY METRICS**

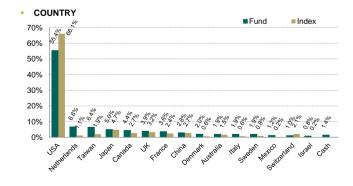
	Fund '	Index ²
Annualised Volatility %	15.13	13.10
Annualised Tracking Error %	5.49	-
Beta	1.08	-
Max Drawdown %	-15.86	-10.44
Drawdown begins at	28.07.2023	28.07.2023
Period to recover (number of weeks)	16	7

	i uiiu	
Sharpe Ratio	0.64	1.32
Information Ratio	-1.40	-
Jensen's Alpha %	-9.04	-
Active Share	94.08	-
Dividend Yield %	1.30	-
AUM (USD Mn)	119.12	-

^{**}Statistics computed since inception except Active share, Dividend Yield and AUM which are based on the current portfolio holdings

Portfolio Breakdowns





Source: UBP; data as at 31.01.2025

¹ Based on UBAM - Positive Impact Global Equity IEC-Share net of fees, USD, ISIN: LU2351129494

² The index is the MSCI AC World Net Return, provided for information purposes only. The investment objective does not aim to replicate the index.

CURRENCY 80% 60% 40% USD EUR TWD JPY CAD GBP HKD DKK AUD Others

Source: UBP; data as at 31.01.2025

The index is the MSCI AC World Net Return, provided for information purposes only. The investment objective does not aim to replicate the index.

Top 10 holdings

	Portfolio Weight		
Name	(end)	Country	Sector
TAIWAN SEMICONDUCTOR	3.90%	Taiwan	Information Technology
WABTEC	3.41%	USA	Industrials
AUTODESK INC	3.40%	USA	Information Technology
HITACHI LTD	2.94%	Japan	Industrials
BYD CO LTD -H-	2.82%	China	Consumer Discretionary
TRANE TECH RG	2.79%	USA	Industrials
BK OF MONTREAL	2.77%	Canada	Financials
INTUIT	2.77%	USA	Information Technology
SCHNEIDER ELECTRIC	2.59%	France	Industrials
DELTA ELECTRONICS	2.50%	Taiwan	Information Technology
Total	29.9%		

Source: UBP; data as at 31.01.2025

The index is the MSCI AC World Net Return, provided for information purposes only. The investment objective does not aim to replicate the index.

Top Contributors / Detractors

MAIN RELATIVE CONTRIBUTORS							
	Portfolio	Index	Portfolio	Portfolio	Excess Return		
Name	Weight (avg)	Weight (avg)	Return	Contribution	Contribution	Country	Sector
NVIDIA CORP		4.30%			0.59%	USA	Information Technology
APPLE INC		4.56%			0.45%	USA	Information Technology
SPROUTS FARMERS MAR	1.99%		24.61%	0.45%	0.39%	USA	Consumer Staples
WABTEC	3.29%	0.04%	9.67%	0.32%	0.20%	USA	Industrials
MICROSOFT CORP		3.85%			0.19%	USA	Information Technology

MAIN RELATIVE DETRACTORS

	Portfolio	Index	Portfolio	Portfolio	Excess Return		
Name	Weight (avg)	Weight (avg)	Return	Contribution	Contribution	Country	Sector
INTUIT	3.42%	0.22%	-4.29%	-0.15%	-0.26%	USA	Information Technology
TETRA TECH	2.25%		-7.63%	-0.16%	-0.25%	USA	Industrials
META PLATFORMS A		1.73%			-0.24%	USA	Communications Services
ARCADIS	1.82%		-5.67%	-0.12%	-0.18%	Netherlands	Industrials
TRANE TECH RG	2.97%	0.11%	-1.79%	-0.04%	-0.14%	USA	Industrials

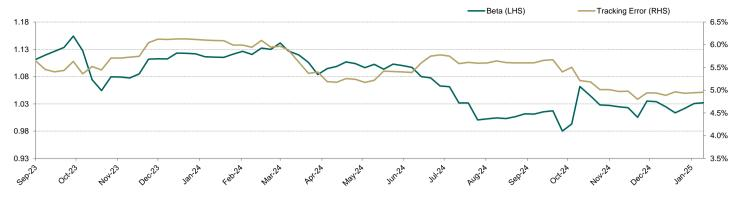
Source: UBP; data as at 31.01.2025

Past performance is not a guide to current or future results. See the disclaimer at the end of this document.

Historical Analysis

PORTFOLIO DATA							
	Jan-25	Dec-24	Nov-24	Oct-24	Sep-24	Aug-24	Jul-24
Top 10 holdings weight	29.9%	30.7%	29.4%	29.4%	29.8%	29.7%	30.2%
Number of holdings	53	53	51	52	51	51	51
Tracking Error (1 year)	5.0%	4.9%	5.0%	5.2%	5.6%	5.6%	5.7%
Beta (1 year)	1.03	1.03	1.02	1.06	1.01	1.00	1.06
Large Caps (> USD 10 billion)	87.4%	85.4%	90.0%	90.7%	90.0%	90.3%	89.6%
Mid Caps (USD 2-10 billion)	12.6%	13.5%	8.9%	9.3%	9.1%	8.9%	9.4%
Small Caps (< USD 2 billion)	0.0%	1.1%	1.1%	0.0%	0.9%	0.9%	0.9%

BETA AND TRACKING ERROR - TRAILING 52 WEEKS



Source: UBP: data as at 31.01.2025

ESG Section

IMAP Score

	Fund*
IMAP Score	14.2

I: Intentionality /5: What is the company's stated strategy? What proportion of capex/R&D is allocated to this solution?

M: Materiality /5: What % revenues are derived from areas generating a positive impact? Are there any conflicting business lines?

A: Additionality /5: Is this company a global leader/dominant in its field? Is there a uniqueness of technology, approach?

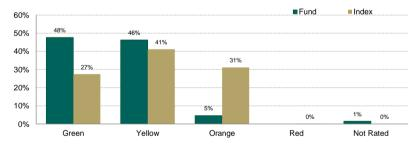
P: Potentiality /5: What is the potential for this product or process to have a significant effect on the world? IS it a "game changer"?

ESG Quality Score and Rating

	Fund	Index
ESG Quality Score	7.6	6.7
Environmental	6.4	6.1
Social	5.2	5.0
Governance	6.5	5.6
ESG Rating	AA	Α

Sources: UBP and MSCI ESG Research LLC – Reproduced by permission; data as at 31.01.2025 ESG Quality Score /10

ESG CONTROVERSIES FLAG*



Weighted Average Carbon Intensity (Tons CO2 / Sales in million of USD)

	Fund	Index
Weight Average Carbon Intensity	76.2	113.7

Source: @2025 MSCI ESG Research LLC – Reproduced by permission; data as at 31.01.2025

Although UBP SA's information providers, including without limitation, MSCI ESG Research LLC and its affiliates (the "ESG Parties"), obtain information from sources they consider reliable, none of the ESG Parties warrants or guarantees the originality, accuracy and/or completeness of any data herein. None of the ESG Parties makes any express or implied warranties of any kind, and the ESG Parties hereby expressly disclaim all warranties of merchantability and fitness for a particular purpose, with respect to any data herein. None of the ESG Parties shall have any liability for any errors or omissions in connection with any data herein. Further, without limiting any of the foregoing, in no event shall any of the ESG Parties have any liability for any direct, indirect, special, punitive, consequential or any other damages (including lost profits) even if notified of the possibility of such damages.

Appendix

• ESG Rating

The ESG Rating is derived from ESG Quality Score. The score is mapped to a seven-letter scale: best (AAA) to worst (CCC). The ESG Quality Score is mapped to a Letter Rating as follows: [8.6,10] -> AAA; [7.1, 8.6] -> AA; [5.7, 7.1] -> A; [4.3, 5.7] -> BBB; [2.9, 4.3] -> BB; [1.4, 2.9] -> B, [0; 1.4] -> CCC.

ESG Quality Score

The ESG Quality Score represents either the ESG Ratings Final Industry-Adjusted Score or Government Adjusted ESG Score of the issuer. ESG Ratings indicate how well an issuer manages its most material ESG risks relative to sector peers. Government Ratings indicates overall environmental, social, and governance (ESG) performance of a region. While the three underlying scores (Environmental, Social, Governance) are absolute scores, the ESG Quality Score is relative to industry/regional peers and thus cannot be easily deducted from the three underlying scores.

• Environmental Score

The ESG Environmental Score represents either the Intangible Value Assessment (IVA) Environmental Pillar Score or Government Rating Environmental Pillar Score of the issuer. The score indicates how well an issuer manages its environmental issues. Score ranges from 0-10. The Environmental Pillar Score represents the weighted average of all Key Issues that fall under the Environment Pillar.

Social Score

The ESG Social Score represents either the Intangible Value Assessment (IVA) Social Pillar Score or Government Rating Social Pillar Score of the issuer. The score indicates how well an issuer manages its social issues. Score ranges from 0-10. The Social Pillar Score represents the weighted average of all Key Issues that fall under the Social Pillar.

Governance Score

The ESG Governance Score represents either the Intangible Value Assessment (IVA) Governance Pillar Score or Government Rating Governance Pillar Score of the issuer. The score indicates how well an issuer manages its governance issues. Score ranges from 0-10. The Governance Pillar Score represents the weighted average of all Key Issues that fall under the Governance Pillar.

General Information

Name	UBAM - Positive Impact Global Equity	Applicable Management fee ¹	AEC USD: 1.20% IEC USD: 0.32% UC USD: 1.00%	APC USD: 1.00% IPC USD: 0.63% UPC USD: 0.63%
Legal form	Sub-fund of UBAM, Luxembourg Domiciled SICAV, UCITS	Performance fee	10% above MSCI AC World (applicable only to P-shares	
Base Currency	USD	Registered Countries ²	AT, CH, DE, DK, ES, FI, FR	P, IT, LU, NL, NO, PT, SE, UK, SG,
Currency Hedged Share Classes	AUD, CHF, EUR, GBP, JPY, SEK	ISIN		
Cut-off time	13:00 (LU time)	Bloomberg Ticker	AEC USD: UBFNAEC LX IEC USD: UBNHIEC LX	
Inception date	27/09/2022	Investment Manager	Union Bancaire Privée, UBI	PSA
Minimum Investment	None	Depositary Bank	BNP Paribas S.A. Luxembo	ourg Branch
Liquidity	Daily	Administrator	CACEIS Bank, Luxembourg	g Branch

¹ Main share classes mentioned. Other share classes are available. I: Institutional share class. E: Early Bird. U: RDR compliant. C: Capitalisation . P: Performance-fee.

Disclaimer

This is a marketing document and is intended for informational and/or marketing purposes only. It is intended to be used only by the person(s) to whom it was delivered. It may not be reproduced (in whole or in part) or delivered, given, sent, or in any other way made accessible, to any other person without the prior written approval of Union Bancaire Privée, UBP SA or any entity of the UBP Group (UBP). In particular, this document does not constitute an offer or solicitation to any person only to persons who are Professional Clients in Switzerland or Professional Clients or an equivalent category of invested any other jurisdiction as defined by the relevant laws (all such persons together being referred to as "Relevant Persons").

defined by the felevant laws (all such persons together being feleried to as Relevant Persons). This document is directed only at Relevant Persons and must not be acted on or relied on by persons who are not Relevant Persons. It is not intended for distribution, publication, or use, in whole or in part, in any jurisdiction where such distribution, publication, or use would be unlawful, nor is it directed at any person or entity at which it would be unlawful to direct such a document. In particular, this document may not be distributed in the United States of America and/or to US persons (including US publication, or use would be unlawful, nor is it directed at any person or entity at which it would be unlawful to direct which a document. In particular, this document may not be distributed in the United States of America and/or to US persons (including US citizens residing outside the United States of America.) This document has not been produced by UBP's financial analysts and is not to be considered financial research. It is not subject to any guidelines on financial research and independence of financial analysts. Reasonable efforts have been made to ensure that the content of this document and does not guarantee its accuracy or completeness. UBP makes no representations, provides no warranty, and gives no undertaking, express or implied, regarding any of the information, projections or opinions contained herein, nor does it accept any liability whatsoever for any errors, omissions, or misstatements. The information contained herein is subject to change without prior notice. UBP gives no undertaking to update this document or to correct any inaccuracies in it which contained herein is subject to change without prior notice. UBP gives no undertaking to update this document or to correct any inaccuracies in it which make the contained herein is subject to change without prior notice. UBP gives no undertaking to update this document or to correct any inaccuracies in it which make the contained herein is subject to change without prior notice. UBP gives no undertaking to update this document or to correct any inaccuracies in it which make the contained herein is subject to change without prior notice. UBP gives not undertaking to update this document or to correct any inaccuracies in it within any performance is not a guide to current or future results. The value of investment interests can fall as well as rise. Any capital invested may be at risk and investment interests. Past performance is not a guide to current or future results. The value of investment interests can fall as well as rise. Any capital inve

Pursuant to Regulation (EU) 2019/2088 of the European Parliament and of the Council of 27 November 2019 on sustainability-related disclosures in the financial services sector (the "Disclosures Regulation" or "SFDR"), funds are required to make certain Pursuant to Regulation (EU) 2019/2088 of the European Parliament and of the Council of 27 November 2019 on ustainability-related disclosures. Funds falling under the scope of Article 8 of the SFDR are those which have been deemed not to pursue an investment approach that explicitly promotes environmental or social characteristics or aims at sustainable investment. The investments underlying such financial products do not take into account the EU criteria for environmentally sustainable economic activities. Notwithstanding this classification, the Investment Managers may take account of certain sustainability risks as further described in the fund's prospectus. Funds falling under the scope of Articles 8 or 9 of the SFDR are the sustainability risks within the meaning of the SFDR. The sustainability risks and Principal Adverse Impacts (Pals) as stipulated in the SFDR are described in the prospectus. In addition, unless otherwise specified, all funds apply the UBP Responsible Investment policy, which is available on https://www.ubp.com/en/asset-management/responsible-investments. UBP relies on information and data collected from third-party ESG data providers (the "ESG Parties"). Although the SSG methodology may not necessarily appropriately explure ESG risks, Indeed, to date, related to sustainability risks or PAls are either not available or not yet systematically and fully disclosed by issuers, may be incomplete and may follow various differing methodologies. Most of the information on ESG factors is based on historical data that may not reflect the future ESG performance or risks of the investments.

Although the ESG Parties should iniformation from sources they consider reliable, none of the ESG Parties of any kind, and the ESG Parties hereby expressly disclaim all warranties of merchantability and fitness for a particular purpose, with respect to any data herein. None of the ESG Parties shall have any liability for any errors or omissions in connection with any data herein. Further, without limiting any of

content is being made available in the following countries:

Switzerland: UBP is authorised and regulated in Switzerland by the Swiss Financial Market Supervisory Authority (FINMA). The head office is Union Bancaire Privée, UBP SA, 96-98 rue du Rhône, P.O. Box 1320, 1211 Geneva 1, Switzerland.

United Kingdom: UBP is authorised in the United Kingdom by the Prudential Regulation Authority (PRA) and is subject to regulation by the Financial Conduct Authority (FCA) and limited regulation by the PRA.

France: Sales and distribution are carried out by Union Bancaire Gestion Institutionnelle (France) SAS, a management company licensed by the French Autorité des Marchés Financiers, licence n° AMF GP98041, 116, av. des Champs Elysées I 75008 Paris, France IT +33 1 75 77 80 80 I Fax +33 1 44 50 16 19 www.ubpamfrance.com

Luxembourg: through UBP Asset Management (Europe) S.A., a Management Company authorised under Chapter 15 of the Law of 17 December 2010 relating to undertakings for collective investment (the "2010 Law") and an Alternative Investment Fund Manager authorised under the Law of 12 July 2013 (the "AIFM Law"), with manages undersitive investment subject to Part I of the 2010 law and other types of funds which qualify as alternative investment funds. 8, Rue Henri M. Schnadtt-2501 Luxembourg T +3552 280 007 21.

Hong Kong: UBP Asset Management Asia Limited ("UBP AM Asia") is licensed with the Securities and Futures Commission (CE No.: AOB278) to carry out Type 1 – Dealing in Securities, Type 4 – Advising on Securities and Type 9 – Asset Management regulated activities. The document is intended only for Institutional, Corporate or Individual Professional Investors and not for public distribution. The contents of this document have not been reviewed by the Securities and Futures Commission ("SFC") in Hong Kong. This product is not authorized by the SFC. The contents of this document and any attachments/links contained in it are for general information only and are not advice. The information does not take into account your specific investment objectives, financial situation and investment needs and is not designed as a substitute for professional advice. You should seek independent professional advice regarding the suitability of an investment product, taking into account your specific investment objectives, financial situation and investment needs and before making an investment. The contents of this document and any attachments/links contained in it have been obtained from sources believed to be reliable, but not guaranteed.

Singapore: This document is intended only for (a) accredited investors as defined under section 4A(1)(a) of the Securities and Futures Act 2001 of Singapore ("SFA") read with regulation 2 of the Securities and Futures (Classes of Investors) Regulations 2018, and (b) institutional investors as defined under section 4A(1)(c) of the SFA read with regulation 3 of the Securities and Futures (Classes of Investors) Regulations 2018 (Notwithstanding that the relevant income or wealth criteria prescribed under the definition of 'accredited investors' in section 4A(1)(a) of the SFA and regulation 2 of the Securities and Futures (Classes of Investors) Regulations 2018 (or are deemed to have consented) to being treated as accredited investors. Persons other than accredited investors under the SFA must not act upon or rely upon any of the information in this document. This document has not been registered as an information memorandum with, nor reviewed by, the Monetary Authority of Singapore ("MAS"). Accordingly, this document any other document or material in connection with the ofter or sale, or invitation for subscription or purchase, of this product provide the offer or sale, or invitation for subscription or purchase, of the special product be defined or any person pursuant to Section 275(1A) or 305(2) of the SFA, and in accordance with the conditions specified in Section 275 or 305 of the SFA, or (iii) otherwise pursuant to, and in accordance with the conditions of, any other applicable provision of the SFA. Any dealings with accredited investors and institutional investors in conditions of, any other applicable provision of the SFA. Any dealings with accredited investors in the conditions of, any other applicable provision of the SFA. Any dealings with accredited investors in the conditions of, any other applicable provision of the SFA. Any dealings with accredited investors in the condition of the SFA, any dealings with accredited investors in the condition of the SFA.

and institutional investors in Singapore shall be exclusively conducted by an entity duly licensed and/or regulated in Singapore by MAS.

By accepting this document and any other material in relation to this product, the recipient represents and warrants his/hers/its eligibility to receive such document under the restrictions set forth above and agrees to be bound by the restrictions

Jersey: Union Bancaire Privée, UBP SA, Jersey Branch is regulated by the Jersey Financial Services Commission for the conduct of banking, funds and investment business. Union Bancaire Privée, UBP SA, Jersey Branch is a branch of Union Bancaire Privée, UBP SA, whose registered offices are at Rue du Rhône 96-98, P.O. Box 1320, 1211 Geneva 1, Switzerland, with its principal place of business in Jersey at 3rd Floor, Lime Grove House, St Helier, Jersey, JE1 2ST

Any subscriptions to funds not based on the funds' latest prespectuses, Pre-Contractual Template (PCT) (when applicable), KIDs or KIIDs (as appropriate), annual or semi-annual reports or other relevant legal documents (the "Funds' Legal Documents") shall not be acceptable. The KIDs are also available on UBP's website, https://www.ubp.com/en/asset-management/funds in the local language of each country where the share class is registered. The Funds' Legal Documents may be obtained charge from Union Bancaire Privée, UBP SA, 98-98 rue du Rhône, P.O. Box 1230, 1211 Geneva 1, Switzerland, from UBP Asset Management (Europe) S.A., 8, Rue Henri M, Schnadt-2530 Luxembourge, Grand Duriny and from Bancaire Gestion Institutionnelle (France) SAS, 116 avenue des Champs-Elysées, 7500 Paris, France The English version of fund prospectuses as well as a summary of investment of the summary of the summary of the same of the summary of the same of the same of the marketing of its collective investment undertakings in accordance with Article 93a of Directive 2009/65/EC. The representative and paying agent of the foreign funds mentioned herein is UBP-The Funds' Legal Documents may be obtained free of charge from UBP, as indicated above.

² We remind you that depending on the country, certain share classes may or may not be registered. Please inform yourself about them before any subscription. Subscriptions to shares of the Fund can only be made on the basis of the current Key Information Document (KID) or Key Investor Information Document (KIID as appropriate), the full prospectus of the Fund, accompanied by the latest available audited annual report and the latest semi-annual report, if published thereafter and available from the fund's headquarters, the general distributor (Union Bancaire Privée, UBP SA, Geneva), or from the local representative for their country.