

THEAM QUANT- Alpha Commodity

Sub-fund of THEAM Quant Luxembourg SICAV

Factsheet February 2025

Marketing Communication

Fund Overview

Launch date

Legal form Sub-fund (the "Fund") of THEAM QUANT, UCITS SICAV

registered under Luxembourg law SICAV 20 Oct 2022

Fund Manager PANEL Maxime

Total net assets as of 28 Feb 2025 (mln EUR)

Management Company BN

BNP Paribas Asset Management

Capital protection No capital guarantee

Morningstar Category EAA Fund Commodities -Broad Basket

Fund management comment

The THEAM Alpha Commodity fund lost in February (A-share, USD). Momentum contribution was positive. Backwardation and Carry contributions were negative.

The index performance was mainly driven by the strong negative contribution from Natural Gas to the Curve and Backwardation strategies, as well as the negative contribution of precious and Copper to the Momentum and Backwardation strategies. This was partially offset by the positive contributions of the oil sector to the Momentum strategy.

Investment Objective

The Fund investment objective is to offer investors, over a recommended investment horizon of four years, synthetic exposure to a quantitative, non -directional investment strategy using commodity futures indices which aims at generating a decorrelated return on the commodity market.

Investment strategy

Exposure to a portfolio of 3 quantitative strategies via 3 BNP Paribas Strategy Indices:

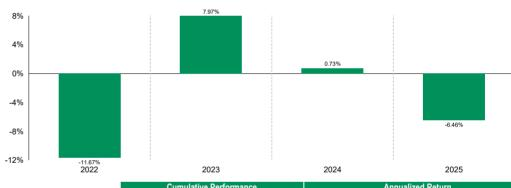
A portfolio of 3 strategies: The strategy offers access to 3 Commodity Alpha sources: Alpha Curve(1) (optimised positioning along forward curves), Alpha Momentum (2) (based on price trends) and Alpha Backwardation(3) (capturing backwardated commodities usual outperformance)

A systematic monthly allocation between these 3 strategies Recalculated on a monthly basis, the allocation process aims to increase risk-adjusted performance

Overall risk control: The strategy aims to maintain the overall risk level at an annualised volatility varying between 3% and 6%

Historical Performance and Risk Analysis (Share C EUR ACC)





Э		Cumulative Po	erformance	Annualized Return				
6		YTD	1 Year	3 Years	Since launch			
ıv		Fund	Fund	Fund	Fund			
nd	Performance	-6.46%	-7.62%	-4.43%	-4.43%			
	Annualized Volatility	11.42%	10.39%	12.57%	12.57%			
	Sharpe Ratio	-	-	-				
	Max drawdown	-9.48%	-12.40%	-14.06%	-14.06%			

Share class details - Share C EUR ACC

Base currency (of share class)) EUR
NAV (C EUR ACC)	90.46
Share class	Capitalisation
ISIN Code	LU2545630993
Bloomberg Code	THMJCEC LX
Cut-Off (CET)	D 12:00 (24-hr)
Min. initial subscription	No minimum
Management fees	0.90%
Other fees	0.35%
Subscription tax	0.05%
Performance fees	None
Total fees (ongoing charges)	1.30%
European Passporting	France, Italy(light reg), Germany, Belgium, Switzerland

Risk Indicator

Lower I	Risk				High	ner Risk
1	2	3	4	5	6	7

The summary risk indicator is a guide to the level of risk of this Product compared to other Products. It shows how likely it is that the Product will lose money because of movements in the markets or because we are not able to pay you.

We have classified this Product as 3 out of 7, which is a medium-low risk

Be aware of currency risk. If the currency of your account is different from the currency of this Product, the payments you will get depend on the exchange rate between the two currencies. This risk is not considered in the indicator shown above.

Historical Monthly Performance (Share C EUR ACC)

	Jan	Feb	Mar	Apr	May	Jun	Jul	Aug	Sep	Oct	Nov	Dec	Annual
2025	-4.55%	-2.00%											-6.46%
2024	1.81%	0.17%	2.68%	-0.49%	-3.82%	0.65%	0.59%	-3.45%	-1.59%	2.64%	0.60%	1.18%	0.73%
2023	2.69%	4.41%	-3.17%	-1.40%	4.69%	-3.96%	0.59%	3.42%	6.35%	-2.35%	-0.84%	-2.09%	7.97%
2022										-1.75%	-6.98%	-3.36%	-11.67%

Performances are calculated with dividend reinvested (for the distributing share classes)



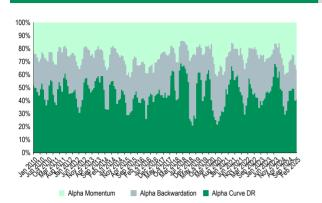
THEAM QUANT- Alpha Commodity

Sub-fund of THEAM Quant Luxembourg SICAV

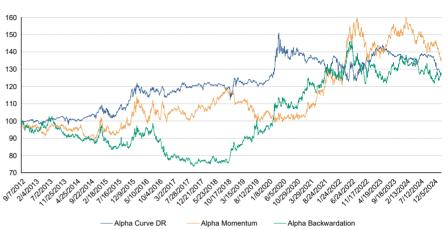
Factsheet February 2025

Marketing Communication

Allocation between underlying strategies since launch



Performance of underlying strategies since launch



Monthly performance and current allocations of the strategy

THEAM QUANT- Alpha Commodity	Perf.	Weight
Alpha Curve DR ¹	-1.93%	41.01%
Alpha Backwardation ²	-3.49%	22.96%
Alpha Momentum ²	2.16%	36.03%
Total	-1.03%	100.00%

1 BNP Paribas DR Alpha Agriculture and Livestock Index, gross of fees 2 BNP Paribas Alpha Backwardation Ex-Agriculture and Livestock Index, gross of fees 3 BNP Paribas Alpha Momentum Ex-Agriculture and Livestock Index, gross of fees



THEAM QUANT- Alpha Commodity

Sub-fund of THEAM Quant Luxembourg SICAV

Factsheet February 2025

Marketing Communication

Risks

Risk of capital loss: The fund does not benefit from any guarantee or capital protection. Unitholders may therefore lose all their invested capital.

Model risk: The model used to determine the asset allocation for each Strategy Index portfolio is based on a quantitative approach. There is a risk that the model will not be efficient as there is no guarantee that the indicators defined will be relevant in the future.

Risk associated with a commodity futures index: The fund's various underlying strategies are based on commodity futures, the fund is consequently exposed to the liquidity risk inherent in trading in this type of financial instrument.

Counterparty Risk: This risk is associated with the ability of a counterparty in a financial transaction to fulfill its commitments like payment, delivery and reimbursement.

Risk related to the use of forward financial instruments: In order to achieve its investment objective, the Sub-Fund makes use of forward financial instruments traded over-the-counter that allow it to replicate the performance of the strategy. These instruments may involve a series of risks that could lead to adjustments or even the early termination of the instrument, which may affect the Sub-Fund's NAV.

Commentary on Hedged Share Classes against Currency Risk:

We would like to draw your attention to the fact that some share classes hedged against currency risk have been launched or are about to be launched within the sub-fund Alpha Commodity Fund. You will find below the list of hedged share classes as of 5/31/2019. An up-to-date version may be sent on request addressed to the following email address: AM.MAQS.CIBSALESSUPPORT@bnpparibas.com

Glossary

EAA - Fund Commodities Broad Basket: Broad-basket portfolios can invest in a diversified basket of commodity goods including but not limited to grains, minerals, metals, livestock, cotton, oils, sugar, coffee, and cocoa. Investment can be made directly in physical assets or commodity-linked derivative instruments, such as commodity swap agreements. Source: Morningstar ©2017 Morningstar, Inc. All Rights Reserved.

Net Asset Value - Represents the net assets of the fund (ex-dividend) divided by the total number of shares issued by the fund.

Historical tracking error - Measure of the actual deviation of the fund's returns from the comparative benchmark index returns (annualised). A higher number means that the fund is taking greater risk against the benchmark.

Historical Volatility of Portfolio - Illustrates the dispersion of the fund's realized monthly returns around the average monthly return, indicating how volatile the fund's returns is over time. The higher the number the more volatile the fund's returns.

UCITS V - "UCITS" or "Undertakings for the collective investment in transferable securities" are investment funds regulated at European Union level. They account for around 75% of all collective investments by small investors in Europe. The legislative instrument covering these funds is Directive 2014/91/EU.

Ongoing Charges - The ongoing charges figure is based on the fund's expenses during the previous year. It excludes transaction costs and performance fees incurred by the fund.

Disclaimer

BNP PARIBAS ASSET MANAGEMENT Europe, "the investment management company," is a simplified joint stock company with its registered office at 1 boulevard Haussmann 75009 Paris, France, RCS Paris 319 378 832, registered with the "Autorité des marchés financiers" under number GP 96002.

This material is issued and has been prepared by the investment management company. It contains opinions and statistical data that are considered lawful and correct on the day of their publication according to the economic and financial environment at the time. This document does not constitute investment advice or form part of an offer or invitation to subscribe for or to purchase any financial instruments nor shall it or any part of it form the basis of any contract or commitment whatsoever.

This document is provided without knowledge of an investors' situation. Prior to any subscription, investors should verify in which countries the financial instruments referred to in this document refers are registered and authorised for public sale. In particular financial instruments cannot be offered or sold publicly in the United States. Investors considering subscriptions should read carefully the most recent prospectus and Key Investor Information Document (KIID) agreed by the regulatory authority, available on the website. Investors are invited to consult the most recent financial reports, which are also available on the website. Investors should consult their own legal and tax advisors prior to investing. Given the economic and market risks, there can be no assurance that the financial instruments will achieve its investment objectives. Their value can decrease as well as increase. In particular, changes in currency exchange rates may affect the value of an investment. Performance is shown net of management fees and is calculated using global returns with time factored in, with net dividends and reinvested interest, and does not include subscription-redemption fees, exchange rate fees or tax. Past performance is not a guarantee of future results.

All information referred to in the present document is available on www.bnpparibas-am.com.

For funds authorized for marketing in Switzerland or from Switzerland, prospectuses, key investor information documents, articles of association, annual or semi-annual reports can be obtained free of charge from the representative agent in Switzerland, BNP Paribas (Suisse) SA, 2, place de Hollande, CH-1204 Genève; Payment Agency services are provided by BNP Paribas Securities Services, Paris, Zurich branch, 16, Selnaustrasse, 8002 Zurich, Switzerland.

BNPP or its affiliates may own shares of the fund for a variety of purposes including but not limited to facilitating the management of inflows and outflows of the funds and seeding the fund during the early stages of its growth.